



MODIFIED CBCS CURRICULUM OF

B.A./ B.Sc./ B.Com. in

COMPUTER APPLICATION

HONOURS PROGRAMME

SUBJECT CODE = 58

FOR UNDER GRADUATE COURSES UNDER RANCHI UNIVERSITY



Implemented from Academic Session 2019-2022

Members of Board of Studies of CBCS Under- Graduate Syllabus as per Guidelines of the Ranchi University, Ranchi.

1 Director

Dr. V.S. Tiwari Principal Doranda college, Ranchi Ranchi University, Ranchi

2 Co-ordinator

Dr. Zeba HOD Department of Psychology Doranda college, Ranchi Ranchi University, Ranchi

3 Expert Member

1 **Mr.Avinash Kumar** Asst. Professor, Deptt. of Computer Science Marwari college, Ranchi Ranchi University, Ranchi

4 Internal Members:

- 1. **Mr.Amardeep Kumar** Asst. Professor, Deptt. of Computer Science Doranda college, Ranchi Ranchi University, Ranchi
- 2. **Ms. Farzana Khatoon** Asst. Professor, Deptt. of Computer Science Doranda college, Ranchi Ranchi University, Ranchi

 Mrs. Mamta Kumari Asst. Professor, Deptt. of Computer Science Doranda college, Ranchi Ranchi University, Ranchi

- 4. Mohammad Ibrar Asst. Professor, Deptt. of Computer Science R.L.S.Y. College, Ranchi Ranchi University, Ranchi
- Dr. Neeraj Asst. Prof., Deptt. Of Chemistry & O.S.D. Examinations Ranchi University, Ranchi.
- 6. Dr. A.K. Choudhary Coordinator Vocational Courses Ranchi University, Ranchi. Rublication Rublication Rublication Rublication Kom Ranchi Submitted to University

09/2018

Dr. V.S Tiwary Principal Principal, Doranda College

Contents		
S.No.		Page No.
	Members of Core Committee	i
	Contents	ii-iii
	COURSE STUCTURE FOR UNDERGRADUATE 'HONOURS' PROGRAMME	
1	Distribution of 164 Credits	1
2	Course structure for Computer Application (Hons. Programme)	1
3	Semester wise Examination Structure for Mid Sem. & End Sem. Examinations	2
4	Subject Combinations allowed for Generic Subjects	3
5	Semester wise Papers for Generic Subjects of Commerce & Science	3
6	Generic Subject Papers for Computer Application Hons. Programme with Arts SEMESTER I	4
7	I. Ability Enhancement Compulsory Course (AECC)	5
8	II. Generic Elective (GE 1A)	6
9	II. Generic Elective (GE 1B)	6
10	III. Core Course –C 1	7
11	IV. Core Course- C 2	9
12	C 1 + C 2 LAB	10
	SEMESTER II	
13	I. Environmental Studies (EVS)	12
14	II. Generic Elective (GE 2A)	14
15	II. Generic Elective (GE 2B)	14
16	III. Core Course –C 3	15
17	IV. Core Course- C 4	16
18	C 3 + C 4 LAB	17
	SEMESTER III	
19	I. Skill Enhancement Course (SEC 1)	19
20	II. Generic Elective (GE 3A)	25
21	II. Generic Elective (GE 3B)	25
22	III. Core Course –C 5	26
23	IV. Core Course- C 6	27
24	V. Core Course- C 7	28
25	C 5 + C 6 + C 7 LAB	29
	SEMESTER IV	
26	I. Skill Enhancement Course (SEC 2)	31
27	II. Generic Elective (GE 4A)	37
28	II. Generic Elective (GE 4B)	37
29	III. Core Course –C 8	37
30	IV. Core Course- C 9	38
31	V. Core Course- C 10	39
32	C 8 + C 9 + C 10 LAB	40
	SEMESTER V	
33	I. Discipline Specific Elective (DSE 1)	43
34	II. Discipline Specific Elective (DSE 2)	44
35	DSE 1 + DSE 2 LAB	45
36	III. Core Course –C 11	47

COMPUTER AP	PLICATION HONS.	CBCS CURRICULUM	RANCHI UNIVERSITY
37	IV. Core Course- C 12		48
38	C 11 + C 12 LAB		49
		SEMESTER VI	
39	I. Discipline Specific Ele	ective (DSE 3)	50
40	DSE 3 LAB		51
41	II. Discipline Specific El	lective (DSE 4)	52
42	III. Core Course –C 13		54
43	IV. Core Course- C 14		55
44	C 13 + C 14 LAB		56
		ANNEXURE	
45	Distribution of Credits Ser	nester wise for Hons Programme	57
46	Sample calculation for SGI	PA for B.Sc./B.A./B.Com Honors Programme	58
47	Sample calculation for CGI	PA for B.Sc./B.A./B.Com Honors Programme	e 58
	MARKS DIS	STRIBUTION FOR EXAMINATIONS	
		AND	
	FOR	MAT OF QUESTION PAPERS	
48	Marks Distribution of Mid	& End Semester Theory Examinations	59
49	Marks Distribution of Pract	tical Examinations	59
50	Format of Question Pape	r for Mid Sem Examination of 15 Marks	60
51	· ·	r for Mid Sem Examination of 25 Marks	61
52	· ·	r for End Sem Examination of 60 Marks	62
50			(2)

53Format of Question Paper for End Sem Examination of 75 Marks6354Format of Question Paper for End Sem Examination of GE, SEC, General
& AECC Hindi/ English Communication of 100 Marks64

COURSE STUCTURE FOR UNDERGRADUATE **'HONOURS'** PROGRAMME

Course Theory + Practical	Papers	Credits Theory + Tutorial	Credits
I. Core Course	(CC 1 to 14)		
Theory	14 Papers	14X4=56	14X5=70
Practical/Tutorial*	14 Papers	14X2=28	14X1=14
I. Elective Course (EC)			
A.Discipline Specific Elective	(DSE1to4)		
Theory	4 Papers	4X4=16	4X5=20
Practical/ Tutorial*	4 Papers	4X2=8	4X1=4
B.Generic Elective/ Interdisciplinary	(GE1to4)		
Theory	4 Papers	4X4=16	4X5=20
Practical/ Tutorial*	4 papers	4X2=8	4X1=4
II. Ability Enhancement Compulsory	Courses (AECC)		
1. English/ Hindi Communication	1 Paper	1X2=2	1X2=2
2. Environmental Science	1 Paper	1x2=2	1x2=2
3. Skill Enhancement Course	(SEC 1& 2)		
of the Core Course opted	2 Papers	2X2=4	2X2=4
	Total Cred	lit = 140 + 24 = 164	140 + 24 = 164

Table AI-1: Distribution of 164 Credits [*wherever there is a Practical there will be no tutorial and vice -versa.]

Note:

In the Academic Council Meeting of Ranchi University, Ranchi, held on 27.02.2019, it is resolved that Students will be offered **Two Generic Elective Subjects**(GE-A & GE-B) in C.B.C.S. U.G. Honours Courses of all streams, so that their 'Eligibility for Admission' in P.G., Vocational & Technical Courses in various Institutions is not hampered.

Table AI-1.1: Course structure for B.Sc./ B.A./ B.Com./B.Voc. (Hons. Programme)

Semester	Honours (Core Courses) 14 Papers	Allied (Elective Courses) 8 Papers	Ability Enhancement Total Credits (Compulsory Courses) 4 Papers	
Sem-I	C-1, C-2 (6+6=12 Credits)	GE-1A, GE-1B (6+6=12 Credits)	English Comm./Hindi Comm. (02 Credits) 26 Cred	dits
Sem-II	C-3, C-4 (6+6=12 Credits)	GE-2A, GE-2B (06 Credits)	EVS (02 Credits) 26 Cred	dits
Sem-III	C-5, C-6, C-7 (6+6+6=18 Credits)	GE-3A, GE-3B (06 Credits)	SEC-1 (02 Credits) 32 Cree	dits
Sem-IV	C-8, C-9, C-10 (6+6+6=18 Credits)	GE-4A, GE-4B (06 Credits)	SEC-2 (02 Credits) 32 Cre	dits
Sem-V	C-11, C-12 (6+6=12 Credits)	DSE-1, DSE-2 (6+6=12 Credits)	24 Cre	dits
Sem-VI	C-13, C-14 (6+6=12 Credits)	DSE-3, DSE-4 (6+6=12 Credits)	24Cred	lits

Total = 164 Credits

COMPUTER APPLICATION HONS. CBCS CURRICULUM RANCHI UNIVERSITY COURSES OF STUDY FOR UNDERGRADUATE **'COMPUTER APPLICATION Hons'** PROGRAMME

Table A1-2 Subject Combinations anowed for D.C.A. froms. I rogramme (104 Creans)						
Honours/Core Subject CC 14 Papers	Discipline Specific Elective Subject DSES 4 Papers	Skill Enhancement Course SEC 2 Papers	Compulsory Course AECC 1+1=2 Papers			
BCA	BCA Specific	SEC in BCA	Language Communication + EVS			

Table AI-2 Subject Combinations allowed for B.C.A. Hons. Programme (164 Credits)

Table AI-2.1 Semester wise Examination Structure for Mid Sem & End Sem Examinations:

	Core	e Honours, Allied DSE, Compulsory AECC Courses	Examination Structure			
Sem	Code	Papers	Mid Semester Theory (F.M.)	End Semester Theory (F.M.)	End Semester Practical/ Viva (F.M.)	
-	C1	Programming Fundamental using C/C++ +Lab	15	60	50	
	C2	Computer System Architecture +Lab	15	60	50	
Ι	GE1A	Refer Table AI-2.3 of the Syllabus of Subject opted		100/ (75)	0/ (25)	
	GE1B	Refer Table AI-2.3 of the Syllabus of Subject opted		100/ (75)	0/ (25)	
	AECC	Language Communication		100		
	C3	Programming in JAVA +Lab	15	60	50	
	C4	Discrete Structures. + Lab	15	60	50	
Π	GE2A	Refer Table AI-2.3 of the Syllabus of Subject opted		100/ (75)	0/ (25)	
	GE2B	Refer Table AI-2.3 of the Syllabus of Subject opted		100/ (75)	0/ (25)	
	AECC	EVS		100		
III	C5	Data Structures with C +Lab	15	60	75	
	C6	Operating Systems. +Lab	15	60		
	C7	Computer Networks +Lab	15	60		
	GE3A	Refer Table AI-2.3 of the Syllabus of Subject opted		100/ (75)	0/ (25)	
	GE3B	Refer Table AI-2.3 of the Syllabus of Subject opted		100/ (75)	0/ (25)	
	SEC 1	Elementary Computer Application Software +Lab		100		
	C8	Design and Analysis of Algorithms +Lab	15	60	75	
	C9	Software Engineering Theory +Lab	15	60		
13.7	C10	Database Management Systems +Lab	15	60		
IV	GE4A	Refer Table AI-2.3 of the Syllabus of Subject opted		100/ (75)	0/ (25)	
	GE4B	Refer Table AI-2.3 of the Syllabus of Subject opted		100/ (75)	0/ (25)	
	SEC 2	HTML & PHP Programming+ Lab		75	25	
	C11	Internet Technologies +Lab	15	60		
V	C12	Theory of Computation + Lab	15	60	50	
	DSE 1	Information Security +Lab	15	60	50	
	DSE 2	Cloud computing +Lab	15	60	50	
	C13	Artificial Intelligence +Lab	15	60	50	
X 7 F	C14	Computer Graphics with Flash +Lab	15	60	50	
VI	DSE 3	Numerical Method+ Lab	15	60	25	
	DSE 4	OJT & Project Work/ Dissertation			100	

GE1 & GE2; Any Two Generic Elective Combinations allowed for UG Computer Application (Hons) Course may be opted from the List given below:

Generic	Generic Elective Courses for Commerce Stream			
Elective	(GE will be other than Core Subject opted			
Subject GE 4 Papers	Semester I GE1	Semester II GE2	Semester III GE3	Semester IV GE4
Commerce GEA	Micro Economics +T	Business Statistics +T	Macro Economics +T	Indian Economy - Performance and Policies +T
Commerce	Business Organisation	Business Management	Monetary Economics	Indian Banking system
GEB	+T	+T	+T	+T

Table AI-2.2: For Student from COMMERCE background

 Table AI-2.3: For Student from SCIENCE background
 All Four Papers of Two Subjects to be opted:

Generic Elective	Generic Elective Courses for Science Stream (GE will be other than Core Subject opted)			
Subject GE 4 Papers	Semester I GE1	Semester II GE2	Semester III GE3	Semester IV GE4
Physics	Mechanics + I ab		Thermal & Statistical Physics +Lab	Waves and Optics +Lab
Chemistry	Atomic Structure, Bonding, General Org Chem & Aliphatic Hydrocarbons +Lab	Chemical Energetics, Equilibria & Functional Gp Org Chemistry-I + Lab	Chem. of s- and p-block elements, States of matter and Chem. Kinetics +Lab	Chem. of d-block elements, Molecules of Life + Lab
Mathematics	Differential Calculus And Coordinate Geometry 2D +T	Integral Calculus, Vector Calculus & Trigonometry +T	Real Analysis-I, Group Theory & Differential Equations +T	Real Anaysis-II, Complex Variable, Set Theory & Matrices +T
Zoology	Animal Diversity +Lab	Human Physiology +Lab	Food, Nutrition & Health +Lab	Environment & Public Health +Lab
Botany	Biodiversity+Lab	Plant Ecology & Taxonomy+Lab	Plant Anatomy & Embryology+ Lab	Plant Physiology & Metabolism+Lab
Geology	Essentials of Geology +Lab	Rocks & Minerals +Lab	Fossils & their Applications +Lab	Earth Resources +Lab

Table AI-2.3: For Student from ARTS background with Practical Subjects

S.No.	Note: Any One Subject may be opted as GE	Subject but only One from	m S.No.1 and 10 will be allowed, if desired.
1	Anthropology/	10	Bengali /
	Geography/		Urdu /
	Psychology/		Sanskrit /
	Home Science /		Но /
2	History		Kharia /
3	Political Science		Khortha /
4	Sociology		Kurmali /
5	Economics		Kurux /
6	Philosophy		Mundari /
7	Mathematics		Nagpuri /
8	Hindi		Panch Pargania /
9	English		Santhali

COMPUTER APPLICATION HONS.

CBCS CURRICULUM

Table AI-2.4 Generic Subject Papers for B. A. Hons. Programme (140 + 24 = 164 Credits);All Four Papers of Two allowed Subjects (Table AI-2.3) to be opted:

Generic Elective	Generic Elective Courses for Arts Stream (GE will be other than Core Subject opted)				
Subject GE 4 Papers	Semester I GE1	Semester II GE2	Semester III GE3	Semester IV GE4	
Hindi	कला और साहित्य +T	अनुवाद +T	साहित्य और पत्रकारिता +T	रचनात्मक लेखन की विधाएँ +T	
English	Academic Writing +T	Language & Linguistics +T	Literature: Poems & Short Stories +T	Language, Literature & Culture + T	
Bengali	History of Bengali Literature + T	Bengali Poetry, Novel, Short Stories + T	Bengali Poetry, Drama, Short Stories +T	Bengali Poetry, Short Stories, Bengali Essay+ T	
Urdu	Study of Poet Nazir Akbarabadi + T	Study of Short Story Writer Prem Chand + T	Mass Media: Principles and Practice +T	Study of Short Story Writer +T	
Sanskrit	संस्कृत व्याकरण एवं व्याकरण शास्त्र का इतिहास+T	भारतीय संस्कृति एवं राजनीति+T	आयुर्वेद की परम्परा+T	भाषाविज्ञान+T	
Но	कला, साहित्य एवं संस्कृति +T	पारम्परिक वाद्य यंत्र +T	झारखण्डी समुदाय का सांस्कृतिक केन्द्र +T	हो समुदाय की नृत्य शैलियाँ +T	
Kharia	कला, साहित्य एवं संस्कृति +T	पारम्परिक वाद्य यंत्र +T	झारखण्डी समुदाय का सांस्कृतिक केन्द्र +T	खड़िया समुदाय की नृत्य शैलियाँ + T	
Khortha	कला, साहित्य एवं संस्कृति +T	पारम्परिक वाद्य यंत्र +T	झारखण्डी समुदाय का सांस्कृतिक केन्द्र +T	खोरठा समुदाय की नृत्य शैलियाँ +T	
Kurmali	कला, साहित्य एवं संस्कृति +T	पारम्परिक वाद्य यंत्र +T	झारखण्डी समुदाय का सांस्कृतिक केन्द्र +T	कुरमाली समुदाय की नृत्य शैलियाँ +T	
Kurux	कला, साहित्य एवं संस्कृति +T	पारम्परिक वाद्य यंत्र +T	झारखण्डी समुदाय का सांस्कृतिक केन्द्र +T	कुँडुख़ समुदाय की नृत्य शैलियाँ + T	
Mundari	कला, साहित्य एवं संस्कृति +T	पारम्परिक वाद्य यंत्र +T	झारखण्डी समुदाय का सांस्कृतिक केन्द्र +T	मुण्डा समुदाय की नृत्य शैलियाँ +T	
Nagpuri	कला, साहित्य एवं संस्कृति +T	पारम्परिक वाद्य यंत्र +T	झारखण्डी समुदाय का सांस्कृतिक केन्द्र +T	नागपुरी समुदाय की नृत्य शैलियाँ + T	
Panch Pargania	कला, साहित्य एवं संस्कृति +T	पारम्परिक वाद्य यंत्र +T	झारखण्डी समुदाय का सांस्कृतिक केन्द्र +T	पंचपरगनिया समुदाय की नृत्य शैलियाँ +T	
Santhali	कला, साहित्य एवं संस्कृति +T	पारम्परिक वाद्य यंत्र +T	झारखण्डी समुदाय का सांस्कृतिक केन्द्र +T	संताल समुदाय की नृत्य शैलियाँ + T	
Geography	Geomorphology +Lab	Human Geography +Lab	Climatology +Lab	Economic Geography +Lab	
History	Environmental Issues in India +T	Making of Contemporary India + T	History of West Asia + T	India and her Neighbours +T	
Political Science	An Introduction to Political Theory +T	Indian Govt. and Politics +T	Comparative Govt. and Politics +T	Public Administration +7	
Psychology	Introduction of psychology +Lab	Social psychology +Lab	Psychopathology +Lab	Psychological Statistics +Lab	
Sociology	Indian Society and Culture +T	Social Movement in India +T	Sociology of Religion +T	Indian Sociological Theories + T	
Economics	Principals of Microeconomics +T	Principals of Macroeconomics +T	Indian Economy + T	Money Banking& Public Finance + T	
Philosophy	Indian Philosophy-I +T	Indian Philosophy-II + T	Indian Ethics + T	Western Ethics +T	
Home Science	Human Nutrition +Lab	Entrepreneurship for small Catering units +Lab	Current concerns in Public Health Nutrition +Lab	Care and Wellbeing in Human Development +Lab	
Mathematics	Differential Calculus & Coordinate Geometry 2D +T	Integral Calculus, Vector Calculus &Trigonometry +T	Real Analysis-I, Group Theory &Differential Equations +T	Real Anaysis-II, Complex Variable, Set Theor &Matrices +T	

RANCHI UNIVERSITY

SEMESTER I

5 Papers

Total 100 x 5 = 500 Marks

I. <u>ABILITY ENHANCEMENT COMPULSORY COURSE (AECC)</u>

योग्यता संवर्धन अनिवार्य पाठ्यक्रम :

(Credits: Theory-02) (क्रेडिट: सैद्धान्तिक -02)

ENGLISH COMMUNICATION

Pass Marks Th ESE = 40

Instruction to Question Setter for

Marks : 100 (ESE 3Hrs) =100

End Semester Examination (ESE):

There will be **two** group of questions. **Group A is compulsory** and will contain three questions. **Question No.1 will be very** short answer type consisting of ten questions of 1 mark each. **Question No.2 & 3 will be short answer type** of 5 marks. **Group B will contain descriptive type** six questions of 20 marks each, out of which any four are to answer.

Note: There may be subdivisions in each question asked in Theory Examinations.

OBJECTIVE: To equip students effectively to acquire skills in reading, writing, comprehension and communication, as also to use electronic media for English Communication.

Unit I: Communication – Definition, stages, barriers, types: verbal and non-verbal, Listening- Meaning, Nature and importance, Principles of Good Listening.

Unit II: Class-presentation (Oral for five minutes) on any of the above-mentioned topics: Descriptive writing, expansion of an idea.

Unit III: Writing skills –, notice writing, advertisement writing, précis writing, essay writing, letter writing (applications), Business letter formats (letters of enquiry, replies and complaints), resume writing, covering letter

Unit IV: Vocabulary building: One word substitution, synonyms and antonyms, idioms and phrases

Suggested Reading:

- Dechnical Communication, M.H. Rizvi, Tata McGrawhill
- Effective Business Communication, Asha Kaul
- Developing Communication Skills, Krishnamohan
- □ *Functional Grammar and Spoken and Written Communication in English*, Bikram K. Das, Orient Blackswan
- Derecis, Paraphrase and Summary, P.N. Gopalkrishnan, Authors Press
- Communication Skills, Sanjay Kumar and Pushplata, Oxford Publication

Note: Latest edition of text books may be used.

Theory: 30 Lectures

HINDI COMMUNICATION

Marks : 100 (ESE 3Hrs) =100

प्रश्न पत्र के लिए निर्देश

छमाही परीक्षा :

प्रश्नों के दो समूह होंगे। खण्ड 'A'अनिवार्य है जिसमें तीन प्रश्न होंगे। प्रश्न संख्या 1 में दस अत्यंत लघु उत्तरीय 1 अंक के प्रश्न होंगे। प्रश्न संख्या 2 व 3 लघु उत्तरीय 5 अंक का प्रश्न होगा। खण्ड 'B' में छः में से किन्हीं चार 20 अंको के विषयनिष्ठ/ वर्णनात्मक प्रश्नों के उत्तर देने होंगे। नोट : थ्योरी परीक्षा में पूछे गए प्रत्येक प्रश्न में उप-विभाजन हो सकते हैं।

CBCS CURRICULUM

हिन्दी व्याकरण एवं संप्रेषण

इकाई—1 हिन्दी व्याकरण और रचना, संज्ञा, सर्वनाम, विशेषण, क्रिया, अव्यय, कारक, वचन, संधि,उपसर्ग, प्रत्यय तथा समास, लिंग निर्णय, पर्यायवाची शब्द, विलोम शब्द, अनेक शब्दों के लिए एक शब्द, शब्द शुद्धि, वाक्य शुद्धि, मुहावरे और लोकोक्तियां, पल्लवन एवं संक्षेपण।

इकाई—2 निबंध कला तथा समसामयिक एवं राष्ट्रीय विषयों पर निबंध लेखन

इकाई–3 संप्रेषण (संचार)

-संप्रेषण की अवधारण और महत्व, संप्रेषण के लिए आवश्यक शर्तें, संप्रेषण के प्रकार, संप्रेषण का माध्यम, संप्रेषण कला, संप्रेषण की तकनीक, वाचन कला, समाचार वाचन, साक्षात्कार कला,रचनात्मक लेखन का लक्ष्य, रचनात्मक लेखन का आधार, भाव और विचारों की प्रस्तुति, वाक् कला की उपयोगिता।

अनुशांसित पुस्तकें :--

7,,	10 3004	
	वृहत व्याकरण भास्कर	ः डॉ0 वचनदेव कुमार
	वृहत निबंध भास्कर	ः डॉ0 वचनदेव कुमार
	आधुनिक हिन्दी व्याकरण और रचना	ः डॉ0 वासुदेव नन्दन प्रसाद
	रचना मानस	ः प्रो० रामेश्वर नाथ तिवारी
	व्यवहारिक हिन्दी	ः डॉ0 जंग बहादुर पाण्डेय
	रचनात्मक लेखन	: डॉ0 रमेश गौतम
	राजहंस हिन्दी निबंध	ः प्रो० आर० एन० गौड़
	सफल हिन्दी निबंध	: रत्नेश्वर
	निबंध सहचर	ः डॉ० लक्ष्मण प्रसाद
	उपकार मुहावरे और लोकोक्तियाँ	ः प्रो0 राजेश्वर प्रसाद चतुर्वेदी
	कहानियों कहावतों की	ः प्रताप अनम
	सम्प्रेषणपरक हिन्दी भाषा शिक्षण	: डॉ0 वैश्ना नारंग
	शैली विज्ञान	ः डॉ० सुरेश कुमार
	शैली विज्ञान प्रतिमान और विश्लेषण	ः डॉ० पांडेय शरिाभूषण 'शीतांशु'
	शैली विज्ञान का इतिहास	ः डॉ० पांडेय शशिभूषण 'शीतांशु'

II. <u>GENERIC ELECTIVE (GE 1A):</u>

All Four Papers (Refer Table AI 2.2) of any One Subject to be opted other than the Honours Subject. Refer Table AI 2.4 for name of papers and for Content in detail refer the Syllabus of Opted Generic Elective Subject.

III. <u>GENERIC ELECTIVE (GE 1B):</u>

All Four Papers (Refer Table AI 2.2) of any One Subject to be opted other than the GE1 & Honours Subject. Refer Table AI 2.4 and for Content in detail refer the Syllabus of Opted Generic Elective Subject.

सैद्धान्तिक:30व्याख्यान

Pass Marks Th ESE = 40

RANCHI UNIVERSITY

(Credits: 06)

RANCHI UNIVERSITY

IV. <u>CORE COURSE –C 1:</u>

(Credits: Theory-04, Practicals-02)
Pass Marks: Th (MSE +ESE) = 30

Marks : 15 (MSE: 1Hr) + 60 (ESE: 3Hrs) =75

Instruction to Question Setter for

Mid Semester Examination (MSE):

There will be **two** group of questions. Group A is compulsory and will contain five questions of very short answer type consisting of 1 mark each. Group B will contain descriptive type three questions of five marks each, out of which any two are to answer.

End Semester Examination (ESE):

There will be **two** group of questions. Group A is compulsory and will contain two questions. Question No.1 will be very short answer type consisting of ten questions of 1 mark each. Question No.2 will be short answer type of 5 marks. Group B will contain descriptive type five questions of fifteen marks each, out of which any three are to answer.

Note: There may be subdivisions in each question asked in Theory Examinations.

PROGRAMMING FUNDAMENTALS USING C/C++

1. Introduction to C and C++

History of C and C++, Overview of Procedural Programming and Object-Orientation Programming, Using main() function, Compiling and Executing Simple Programs in C++.

2. Data Types, Variables, Constants, Operators and Basic I/O

Declaring, Defining and Initializing Variables, Scope of Variables, Using Named Constants, Keywords, Data Types, Casting of Data Types, Operators (Arithmetic, Logical and Bitwise), Using Comments in programs, Character I/O (getc, getchar, putc, putcharetc), Formatted and Console I/O (printf(), scanf(), cin, cout), Using Basic Header Files (stdio.h, iostream.h, conio.hetc).

3. Expressions, Conditional Statements and Iterative Statements (5 Lectures)

Simple Expressions in C++ (including Unary Operator Expressions, Binary Operator Expressions), Understanding Operators Precedence in Expressions, Conditional Statements (if construct, switch-case construct), Understanding syntax and utility of Iterative Statements (while, do-while, and for loops), Use of break and continue in Loops, Using Nested Statements (Conditional as well as Iterative)

4. Functions and Arrays

Utility of functions, Call by Value, Call by Reference, Functions returning value, Void functions, Inline Functions, Return data type of functions, Functions parameters, Differentiating between Declaration and Definition of Functions, Command Line Arguments/Parameters in Functions, Functions with variable number of Arguments.

Creating and Using One Dimensional Arrays (Declaring and Defining an Array, Initializing an Array, Accessing individual elements in an Array, Manipulating array elements using loops), Use Various types of arrays (integer, float and character arrays / Strings) Two-dimensional Arrays (Declaring, Defining and Initializing Two Dimensional Array, Working with Rows and Columns), Introduction to Multi-dimensional arrays

Theory: 60 Lectures

(3 Lectures)

(5 Lectures)

(10 Lectures)

5. Derived Data Types (Structures and Unions)

Understanding utility of structures and unions, Declaring, initializing and using simple structures and unions. Manipulating individual members of structures and unions. Array of Structures, Individual data members as structures, Passing and returning structures from functions, Structure with union as members, Union with structures as members.

CBCS CURRICULUM

6. Pointers and References in C++

Understanding a Pointer Variable, Simple use of Pointers (Declaring and Dereferencing Pointers to simple variables), Pointers to Pointers, Pointers to structures, Problems with Pointers, Passing pointers as function arguments, Returning a pointer from a function, using arrays as pointers, Passing arrays to functions. Pointers vs. References, Declaring and initializing references, Using references as function arguments and function return values

7. Memory Allocation in C++

Differentiating between static and dynamic memory allocation, use of malloc, calloc and free functions, use of new and delete operators, storage of variables in static and dynamic memory allocation

8. File I/O, Preprocessor Directives

Opening and closing a file (use of fstream header file, ifstream, ofstream and fstream classes), Reading and writing Text Files, Using put(), get(), read() and write() functions, Random access in files, Understanding the Preprocessor Directives (#include, #define, #error, #if, #else, #elif, #endif, #ifdef, #ifndef and #undef), Macros

9. Using Classes in C++

Principles of Object-Oriented Programming, Defining & Using Classes, Class Constructors, Constructor Overloading, Function overloading in classes, Class Variables & Functions, Objects as parameters, Specifying the Protected and Private Access, Copy Constructors, Overview of Template classes and their use.

10. Overview of Function Overloading and Operator Overloading (5 Lectures)

Need of Overloading functions and operators, Overloading functions by number and type of arguments, Looking at an operator as a function call, Overloading Operators (including assignment operators, unary operators)

11. Inheritance, Polymorphism and Exception Handling

Introduction to Inheritance (Multi-Level Inheritance, Multiple Inheritance), Polymorphism (Virtual Functions, Pure Virtual Functions), Basics Exceptional Handling (using catch and throw, multiple catch statements), Catching all exceptions, Restricting exceptions, Rethrowing exceptions.

Reference Books:

- □ Herbtz Schildt, "C++: The Complete Reference", Fourth Edition, McGraw Hill.2003
- Bjarne Stroustrup, "The C++ Programming Language", 4th Edition, Addison-Wesley, 2013.
- Bjarne Stroustroup, "Programming -- Principles and Practice using C++", 2nd Edition, Addison-Wesley 2014.
- □ E Balaguruswamy, "Object Oriented Programming with C++"

(3 Lectures)

(4 Lectures)

(7 Lectures)

(7 Lectures)

(8 Lectures)

(3 Lectures)

CBCS CURRICULUM

RANCHI UNIVERSITY (Credits: Theory-04, Practicals-02)

Marks : 15 (MSE: 1Hr) + 60 (ESE: 3Hrs) =75

Instruction to Question Setter for

Mid Semester Examination (MSE):

There will be **two** group of questions. Group A is compulsory and will contain five questions of very short answer type consisting of 1 mark each. Group B will contain descriptive type three questions of five marks each, out of which any two are to answer.

End Semester Examination (ESE):

There will be **two** group of questions. Group A is compulsory and will contain two questions. Question No.1 will be very short answer type consisting of ten questions of 1 mark each. Question No.2 will be short answer type of 5 marks. Group B will contain descriptive type five questions of fifteen marks each, out of which any three are to answer.

Note: There may be subdivisions in each question asked in Theory Examinations.

COMPUTER SYSTEM ARCHITECTURE

1. Introduction

Logic gates, boolean algebra, combinational circuits, circuit simplification, flip-flops and sequential circuits, decoders, multiplexers, registers, counters and memory units.

2. Data Representation and Basic Computer Arithmetic

Number systems, complements, fixed and floating point representation, character representation, addition, subtraction, magnitude comparison, multiplication and division algorithms for integers

3. Basic Computer Organization and Design

Computer registers, bus system, instruction set, timing and control, instruction cycle, memory reference, input -output and interrupt, Interconnection Structures, Bus Interconnection design of basic computer.

4. Central Processing Unit

Register organization, arithmetic and logical micro-operations, stack organization, micro programmed control. Instruction formats, addressing modes, instruction codes, machine language, assembly language, input output programming, RISC, CISC architectures, pipelining and parallel architecture.

5. Memory Organization

Cache memory, Associative memory, mapping.

6. Input-Output Organization

Input / Output: External Devices, I/O Modules, Programmed I/O, Interrupt-Driven I/O, Direct Memory Access, I/O Channels.

Reference Books:

- M. Mano, Computer System Architecture, Pearson Education 1992
- A. J. Dos Reis, Assembly Language and Computer Architecture using C++ and JAVA, Course Technology, 2004
- W. Stallings, Computer Organization and Architecture Designing for Performance, 8 Edition, Prentice Hall of India,2009
- M.M. Mano, Digital Design, Pearson Education Asia,2013
- □ B Ram, Computer Organization, Eighth edition,

Session 2019-22 Onwards

9

Pass Marks: Th (MSE +ESE) = 30

(8 lectures)

Theory: 60 Lectures

(13 lectures) e, memory ref

(15 lectures)

(6 lectures)

(8 lectures)



(10 lectures)

· · · · · · · · · · · ·

RANCHI UNIVERSITY 60 Lectures

60 Lectures

Marks : Pr (ESE: 3Hrs)=50

Instruction to Question Setter for

Practical Examination (ESE)

There will be two group of questions in Practical Examination of 3Hrs.. Group A having questions from CORE PAPER 1(CC1) will contain four questions, out of which any two are to be answered Group B having questions from CORE **PAPER 2(CC2)** will contain two questions, out of which any one is to be answered.

Lab: Student have to Answer the given questions on Answer booklet and execute the answered programs/steps in computer with standard output.

Assignment: The Assignment should be hand written in A4 size paper. First three pages (i.e. front page + acknowledgment + index) & Bibliography may be printout.

Marks Distribution:

LAB(Experiment + Answer script)	= 30 m
Assignment	=10 ma
Viva-voce	=10 ma

GROUP-A

SECTION-I

- 1. WAP to print the sum and product of digits of an integer.
- 2. WAP to reverse a number.
- 3. WAP to compute the sum of the first n terms of the following series $S = 1 + 1/2 + 1/3 + 1/4 + \dots$
- 4. WAP to compute the sum of the first n terms of the following series S = 1-2+3-4+5....
- 5. Write a function that checks whether a given string is Palindrome or not. Use this function to find whether the string entered by user is Palindrome or not.
- 6. Write a function to find whether a given no. is prime or not. Use the same to generate the prime numbers less than 100.
- 7. WAP to compute the factors of a given number.
- 8. Write a macro that swaps two numbers. WAP to use it.
- 9. WAP to print a triangle of stars as follows (take number of lines from user):
 - *** **** ****** ******

10. WAP to perform following actions on an array entered by the user:

- i. Print the even-valued elements
- ii. Print the odd-valued elements
- iii. Calculate and print the sum and average of the elements of array
- iv. Print the maximum and minimum element of array
- Remove the duplicates from the array v.
- Print the array in reverse order vi.



COMPUTER APPLICATION HONS. SECTION-II

- 1. WAP to perform following actions on an array entered by the user:
 - a. Print the even-valued elements
 - b. Print the odd-valued elements
 - c. Calculate and print the sum and average of the elements of array
 - d. Print the maximum and minimum element of array
 - e. Remove the duplicates from the array
 - f. Print the array in reverse order
- 2. WAP that prints a table indicating the number of occurrences of each alphabet in the text entered as command line arguments.
- 3. Write a program that swaps two numbers using pointers.
- 4. Write a program in which a function is passed address of two variables and then alter its contents.
- 5. Write a program which takes the radius of a circle as input from the user, passes it to another function that computes the area and the circumference of the circle and displays the value of area and circumference from the main() function.
- 6. Write a program to find sum of n elements entered by the user. To write this program, allocate memory dynamically using malloc() / calloc() functions or new operator.
- 7. Write a menu driven program to perform following operations on strings:
- 8. Given two ordered arrays of integers, write a program to merge the two-arrays to get an ordered array.
- 9. WAP to display Fibonacci series (i)using recursion, (ii) using iteration
- 10. WAP to calculate Factorial of a number (i)using recursion, (ii) using iteration
- 11. WAP to calculate GCD of two numbers (i) with recursion (ii) without recursion.

GROUP-B

60 Lectures

- 1. Introduction to Assembly language programming.
- 2. Introduction to various types of registers used in programming.
- 3. Introduction to various Assemblers used in assembling the Assembly language programs.
- 4. Write a program to print "Hello World" in Assembly Language.
- 5. Write a program in Assembly Language to show the sum of two numbers.
- 6. Write a program in Assembly Language to concatenation of two strings.
- 7. Write a program in Assembly Language to find the reverse of a string.
- 8. Write a program in Assembly Language to store five numbers in array and display it.

SEMESTER II

CBCS CURRICULUM

Total 100 x 5 = 500 Marks

I. <u>ABILITY ENHANCEMENT COMPULSORY COURSE (AECC)</u>

(Credits: Theory-02)

Pass Marks Th ESE = 40

Theory: 30 Lectures

Instruction to Question Setter for

Marks : 100 (ESE: 3Hrs) =100

End Semester Examination (ESE):

There will be **objective type test** consisting of hundred questions of 1 mark each. Examinees are required to mark their answer on **OMR Sheet** provided by the University.

AECC – ENVIRONMENT STUDIES

Unit 1 : Introduction to environmental studies

Multidisciplinary nature of environmental studies; Scope and importance; Concept of sustainability and sustainable development.

Unit 2 : Ecosystems

What is an ecosystem? Structure and function of ecosystem; Energy flow in an ecosystem: food chains, food webs and ecological succession. Case studies of the following ecosystems :

Forest ecosystem Grassland ecosystem Desert ecosystem Aquatic ecosystems (ponds, streams, lakes, rivers, oceans, estuaries)

(2 lectures)

Unit 3 : Natural Resources : Renewable and Non--renewable Resources

Land resources and landuse change; Land degradation, soil erosion and desertification. Deforestation: Causes and impacts due to mining, dam building on environment, forests, biodiversity and tribal populations.

Water : Use and over--exploitation of surface and ground water, floods, droughts, conflicts over water (international & inter--state).

Energy resources : Renewable and non renewable energy sources, use of alternate energy sources, growing energy needs, case studies.

(5 lectures)

Unit 4 : Biodiversity and Conservation

Levels of biological diversity : genetic, species and ecosystem diversity; Biogeographic zones of India; Biodiversity patterns and global biodiversity hot spots India as a mega--biodiversity nation; Endangered and endemic species of India Threats to biodiversity : Habitat loss, poaching of wildlife, man--wildlife conflicts, biological invasions; Conservation of biodiversity : In--situ and Ex--situ conservation of biodiversity.

5 Papers

12

(2 lectures)

COMPUTER APPLICATION HONS.

Ecosystem and biodiversity services: Ecological, economic, social, ethical, aesthetic and Informational value.

Unit 5 : Environmental Pollution

Environmental pollution : types, causes, effects and controls; Air, water, soil and noise pollution

Nuclear hazards and human health risks

Solid waste management : Control measures of urban and industrial waste. Pollution case studies.

Unit 6 : Environmental Policies & Practices

Climate change, global warming, ozone layer depletion, acid rain and impacts on human communities and agriculture

Environment Laws: Environment Protection Act; Air (Prevention & Control of Pollution) Act; Water (Prevention and control of Pollution) Act; Wildlife Protection Act; Forest Conservation Act. International agreements: Montreal and Kyoto protocols and Convention on Biological Diversity (CBD).

Nature reserves, tribal populations and rights, and human wildlife conflicts in Indian context.

Unit 7 : Human Communities and the Environment

Human population growth: Impacts on environment, human health and welfare. Resettlement and rehabilitation of project affected persons; case studies.

Disaster management : floods, earthquake, cyclones and landslides.

Environmental movements : Chipko, Silent valley, Bishnois of Rajasthan.

Environmental ethics: Role of Indian and other religions and cultures in environmental conservation.

Environmental communication and public awareness, case studies (e.g., CNG vehicles in Delhi).

Unit 8 : Field work

Visit to an area to document environmental assets: river/ forest/ flora/fauna, etc. Visit to a local polluted site--Urban/Rural/Industrial/Agricultural.

Study of common plants, insects, birds and basic principles of identification.

Study of simple ecosystems--pond, river, Delhi Ridge, etc.

(Equal to 4 lectures)

(5 lectures)

(5 lectures)

(4 lectures)

(3 lectures)

RANCHI UNIVERSITY

CBCS CURRICULUM

- □ Raziuddin, M., Mishra P.K. 2014, *A Handbook of Environmental Studies*, Akanaksha Publications, Ranchi.
- □ Mukherjee, B. 2011: *Fundamentals of Environmental Biology*. Silverline Publications, Allahabad.
- Carson, R. 2002. *Silent Spring*. Houghton Mifflin Harcourt.
- Gadgil, M., & Guha, R.1993. This Fissured Land: An Ecological History of India. Univ. of California Press.
- Gleeson, B. and Low, N. (eds.) 1999. *Global Ethics and Environment*, London, Routledge.
- □ Gleick, P. H. 1993. *Water in Crisis*. Pacific Institute for Studies in Dev., Environment & Security. Stockholm Env. Institute, Oxford Univ. Press.
- Groom, Martha J., Gary K. Meffe, and Carl Ronald Carroll. *Principles of Conservation Biology*. Sunderland: Sinauer Associates, 2006.
- Grumbine, R. Edward, and Pandit, M.K. 2013. Threats from India's Himalaya dams. *Science*, 339: 36---37.
- □ McCully, P. 1996. *Rivers no more: the environmental effects of dams*(pp. 29---64). Zed Books.
- □ McNeill, John R. 2000. Something New Under the Sun: An Environmental History of the Twentieth Century.
- Odum, E.P., Odum, H.T. & Andrews, J. 1971. Fundamentals of Ecology. Philadelphia: Saunders.
- Depper, I.L., Gerba, C.P. & Brusseau, M.L. 2011. Environmental and Pollution Science. Academic Press.
- □ Rao, M.N. & Datta, A.K. 1987. *Waste Water Treatment*. Oxford and IBH Publishing Co. Pvt. Ltd.
- Raven, P.H., Hassenzahl, D.M. & Berg, L.R. 2012. *Environment*. 8th edition. John Wiley & Sons.
- □ Rosencranz, A., Divan, S., & Noble, M. L. 2001. Environmental law and policy in India. Tripathi 1992.
- □ Sengupta, R. 2003. *Ecology and economics*: An approach to sustainable development. OUP.
- □ Singh, J.S., Singh, S.P. and Gupta, S.R. 2014. *Ecology, Environmental Science and Conservation*. S. Chand Publishing, New Delhi.
- □ Sodhi, N.S., Gibson, L. & Raven, P.H. (eds). 2013. *Conservation Biology: Voices from the Tropics*. John Wiley & Sons.
- □ Thapar, V. 1998. Land of the Tiger: A Natural History of the Indian Subcontinent.
- □ Warren, C. E. 1971. *Biology and Water Pollution Control*. WB Saunders.
- □ Wilson, E. O. 2006. *The Creation: An appeal to save life on earth*. New York: Norton.
- □ World Commission on Environment and Development. 1987. Our Common Future. Oxford University

II. <u>GENERIC ELECTIVE (GE 2A):</u>

(Credits: 06)

GE2A paper of First subject selected in Sem-I to be studied. Refer Table AI 2.4 for name of papers and for Content in detail refer the Syllabus of Opted Generic Elective Subject.

III. <u>GENERIC ELECTIVE (GE 2B)</u>:

(Credits: 06)

GE2B paper of Second subject selected in Sem-I to be studied. Refer Table AI 2.4 for name of papers and for Content in detail refer the Syllabus of Opted Generic Elective Subject.

IV. **CORE COURSE -C 3:**

Marks : 15 (MSE: 1Hr) + 60 (ESE: 3Hrs) =75

Instruction to Question Setter for

Mid Semester Examination (MSE):

There will be two group of questions. Group A is compulsory and will contain five questions of very short answer type consisting of 1 mark each. Group B will contain descriptive type three questions of five marks each, out of which any two are to answer.

CBCS CURRICULUM

End Semester Examination (ESE):

There will be two group of questions. Group A is compulsory and will contain two questions. Question No.1 will be very short answer type consisting of ten questions of 1 mark each. Question No.2 will be short answer type of 5 marks. Group **B** will contain descriptive type five questions of fifteen marks each, out of which any three are to answer. *Note: There may be subdivisions in each question asked in Theory Examinations.*

PROGRAMMING IN JAVA

1. Introduction to Java

Java Architecture and Features. Understanding the semantic and syntax differences between C++ and Java. Compiling and Executing a Java Program, Variables, Constants, Keywords Data Types, Operators (Arithmetic, Logical and Bitwise) and Expressions, Comments, Doing Basic Program Output, Decision Making Constructs (conditional statements and loops) and Nesting, Java Methods (Defining, Scope, Passing and Returning Arguments, Type Conversion and Type and Checking, Builtin Java Class Methods).

2. Arrays, Strings and I/O

Creating & Using Arrays (One Dimension and Multi-dimensional), Referencing Arrays Dynamically, Java Strings: The Java String class, Creating & Using String Objects, Manipulating Strings, String Immutability & Equality, Passing Strings To & From Methods, String Buffer Classes. Simple I/O using System.out and the Scanner class, Byte and Character streams, Reading/Writing from console and files.

3. Object-Oriented Programming Overview

Principles of Object-Oriented Programming, Defining & Using Classes, Controlling Access to Class Members, Class Constructors, Method Overloading, Class Variables & Methods, Objects as parameters, final classes, Object class, Garbage Collection.

4. Inheritance, Interfaces, Packages, Enumerations, Autoboxing and Metadata (14 lectures)

Inheritance: (Single Level and Multilevel, Method Overriding, Dynamic Method Dispatch, Abstract Classes), Interfaces and Packages, Extending interfaces and packages, Package and Class Visibility, Using Standard Java Packages (util, lang, io, net), Wrapper Classes, Autoboxing/Unboxing, Enumerations and Metadata.

5. Exception Handling, Threading, Networking and Database Connectivity (15 Lectures)

Exception types, uncaught exceptions, throw, built-in exceptions, Creating your own exceptions; Multi-threading: The Thread class and Runnable interface, creating single and multiple threads, Thread prioritization, synchronization and communication, suspending/resuming threads. Using java.net package, Overview of TCP/IP and Datagram programming. Accessing and manipulating databases using JDBC.

6. Applets and Event Handling

Java Applets: Introduction to Applets, Writing Java Applets, Working with Graphics, Incorporating Images & Sounds. Event Handling Mechanisms, Listener Interfaces, Adapter and Inner Classes. The design and Implementation of GUIs using the AWT controls, Swing components of Java Foundation Classes such as labels, buttons, text fields, layout managers, menus, events and listeners; Graphic objects for drawing figures such as lines, rectangles, ovals, using different fonts. Overview of servlets.

(4 Lectures)

Theory: 60 Lectures

(4 Lectures)

(8 Lectures)

(15 Lectures)

Pass Marks: Th (MSE +ESE) = 30

Reference Books:

- \Box Black book ,java
- □ E. Balaguruswamy, "Programming with Java"

VI. <u>CORE COURSE -C 4:</u>

Marks : 15 (MSE: 1Hr) + 60 (ESE: 3Hrs) =75

Instruction to Question Setter for

Mid Semester Examination (MSE):

There will be **two** group of questions. Group A is compulsory and will contain five questions of very short answer type consisting of 1 mark each. Group B will contain descriptive type three questions of five marks each, out of which any two are to answer.

CBCS CURRICULUM

End Semester Examination (ESE):

There will be **two** group of questions. **Group A is compulsory** and will contain two questions. **Question No.1 will be very short answer type** consisting of ten questions of 1 mark each. **Question No.2 will be short answer type** of 5 marks. **Group B will contain descriptive type** five questions of fifteen marks each, out of which any three are to answer.

Note: There may be subdivisions in each question asked in Theory Examinations.

DISCRETE STRUCTURES THEORY:

1. Introduction:

Introduction sets ,operations on sets ,basic operations , properties common to logic and sets , Relations and cartesian product, relations and their types , property of relations ,Functions ,operations on functions

2. Growth of Functions:

Asymptotic Notations, Summation formulas and properties, Bounding Summations, approximation by Integrals

3. Recurrences:

Recurrence Relations, generating functions, Linear Recurrence Relations with constant coefficients and their solution, Substitution Method, Recurrence Trees, Master Theorem

4. Graph Theory:

Basic Terminology, Models and Types, multigraphs and weighted graphs, Graph Representation, Graph Isomorphism, Connectivity, Euler and Hamiltonian Paths and Circuits, Planar Graphs, Graph Coloring, Trees, Basic Terminology and properties of Trees, Introduction to Spanning Trees

5. Prepositional Logic:

Logical Connectives, Well-formed Formulas, Tautologies, Equivalences

Reference Books:

- C.L. Liu , D.P. Mahopatra, Elements of Discrete mathematics, 2nd Edition , Tata McGraw Hill, 1985,
- □ Kenneth Rosen, Discrete Mathematics and Its Applications, Sixth Edition ,McGraw Hill 2006
- T.H. Coremen, C.E. Leiserson, R. L. Rivest, Introduction to algorithms, 3rd edition Prentice Hall on India, 2009
- M. O. Albertson and J. P. Hutchinson, Discrete Mathematics with Algorithms, John wiley Publication, 1988

60 Lectures

(15 Lectures)

(8 Lectures)

(10 Lectures)

(15 Lectures)

(12 Lectures)

(Credits: Theory-04, Practicals-02)

Pass Marks: Th (MSE +ESE) = 30

CBCS CURRICULUM

Marks : Pr (ESE: 3Hrs)=50

Pass Marks: Pr (ESE) = 20

Instruction to Question Setter for

Practical Examination (ESE)

There will be four questions in Practical Examination of 3Hrs. from CORE PAPER out of which any two are to be answered.

Lab: Student have to Answer the given questions on Answer booklet and execute the answered programs/steps in computer with standard output.

Assignment: The Assignment should be hand written in A4 size paper. First three pages (i.e. front page + acknowledgment + index) & Bibliography may be printout.

Marks Distribution:

LAB(Experiment + Answer script)	= 30 marks
Assignment	=10 marks
Viva-voce	=10 marks

SECTION-I

- 1. To find the sum of any number of integers entered as command line arguments
- 2. To find the factorial of a given number
- 3. To learn use of single dimensional array by defining the array dynamically.
- 4. To learn use of length in case of a two dimensional array
- 5. To convert a decimal to binary number
- 6. To check if a number is prime or not, by taking the number as input from the keyboard
- 7. To find the sum of any number of integers interactively, i.e., entering every number from the keyboard, whereas the total number of integers is given as a command line argument
- 8. Write a program that show working of different functions of String and String Buffer classs like set Char At(, set Length(), append(), insert(), concat()and equals().
- 9. Write a program to create a —distance class with methods where distance is computed in terms of feet and inches, how to create objects of a class and to see the use of this pointer
- 10. Modify the -distance class by creating constructor for assigning values (feet and inches) to the distance object. Create another object and assign second object as reference variable to another object reference variable. Further create a third object which is a clone of the first object.
- 11. Write a program to show that during function overloading, if no matching argument is found, then java will apply automatic type conversions(from lower to higher data type)
- 12. Write a program to show the difference between public and private access specifiers. The program should also show that primitive data types are passed by value and objects are passed by reference and to learn use of final keyword
- 13. Write a program to show the use of static functions and to pass variable length arguments in a function.
- 14. Write a program to demonstrate the concept of boxing and unboxing.

COMPUTER APPLICATION HONS. **SECTION-II**

- 1. Write a program to show that during function overloading, if no matching argument is found, then java will apply automatic type conversions(from lower to higher data type)
- 2. Write a program to show the difference between public and private access specifiers. The program should also show that primitive data types are passed by value and objects are passed by reference and to learn use of final keyword
- 3. Write a program to show the use of static functions and to pass variable length arguments in a function.
- 4. Write a program to demonstrate the concept of boxing and unboxing.
- 5. Create a multi-file program where in one file a string message is taken as input from the user
 - a. And the function to display the message on the screen is given in another file (make use of Scanner package in this program).
- 6. Write a program to create a multilevel package and also creates a reusable class to generate Fibonacci series, where the function to generate fibonacii series is given in a different file belonging to the same package.
- 7. Write a program that creates illustrates different levels of protection in classes/subclasses belonging to same package or different packages
- 8. Write a program —Divide By Zeroll that takes two numbers a and b as input, computes a/b, and invokes Arithmetic Exception to generate a message when the denominator is zero.
- 9. Write a program to show the use of nested try statements that emphasizes the sequence of checking for catch handler statements.
- 10. Write a program to create your own exception types to handle situation specific to your application (Hint: Define a subclass of Exception which itself is a subclass of Throwable).

Internet & its uses

SEMESTER III

CBCS CURRICULUM

Total 100 x 6 = 600 Marks

I. **SKILL ENHANCEMENT COURSE SEC 1:**

Marks : 100 (ESE: 3Hrs) =100

Instruction to Question Setter for

End Semester Examination (ESE):

There will be objective type test consisting of hundred questions of 1 mark each. Students are required to mark their answer on **OMR Sheet** provided by the University.

ELEMENTARY COMPUTER APPLICATION SOFTWARES:

A Common Syllabus Prescribed by Ranchi University

Objective of the Course

The objective of the course is to generate qualified manpower in the area of Information Technology (IT) and Graphic designing which will enable such person to work seamlessly at any Offices, whether Govt. or Private or for future entrepreneurs in the field of IT.

A. INTRODUCTION TO COMPUTER SYSTEM

Basic Computer Concept

Computer Appreciation - Characteristics of Computers, Input, Output, Storage units, CPU, Computer (1 Lecture) System.

Input and Output Devices

Input Devices - Keyboard, Mouse, joystick, Scanner, web cam,

Output Devices- Soft copy devices, monitors, projectors, speakers, Hard copy devices, Printers - Dot matrix, inkjet, laser, Plotters. (4 lectures)

Computer Memory and Processors

Memory hierarchy, Processor registers, Cache memory, Primary memory- RAM, ROM, Secondary storage devices, Magnetic tapes, Floppy disks, hard disks, Optical Drives- CD-ROM, DVD-ROM, CD-R, CD-RW, USB Flash drive, Mass storage devices: USB thumb drive. Managing disk Partitions, File System. Basic Processor Architecture, Processor speed, Types of processor.

Numbers Systems and Logic Gates

Decimal number system, Binary number system, Octal number system, Hexadecimal number system, Inter-conversion between the number systems. Basic Logic gates-AND, OR, NOT, Universal logic gates- NAND, NOR

Computer Software

Computer Software- Relationship between Hardware and Software, System Software, Application Software, Compiler, Names of some high level languages, Free domain software.

(2 Lectures)

RANCHI UNIVERSITY

6 Papers

(3 lectures)

(5 lectures)

19

Theory: 30 Lectures

Pass Marks Th ESE = 40

(Credits: Theory-02)



COMPUTER APPLICATION HONS.

History of Internet, WWW and Web Browsers: Web Browsing software, Surfing the Internet, Chatting on Internet, Basic of electronic mail, Using Emails, Document handling, Network definition, Common terminologies: LAN, WAN, MAN, Node, Host, Workstation, Bandwidth, Network Components: Severs, Clients, Communication Media. Wireless network

CBCS CURRICULUM

Operating system-Windows

Operating system and basics of Windows, The User Interface, Using Mouse and Moving Icons on the screen, The My Computer Icon, The Recycle Bin, Status Bar, Start and Menu & Menu-selection, Running an Application, Windows Explorer Viewing of File, Folders and Directories, Creating and Renaming of files and folders, Opening and closing of different Windows, Windows Setting, Control Panels, Wall paper and Screen Savers, Setting the date and Sound, Concept of menu Using Help, Advanced Windows, Using right Button of the Mouse, Creating Short cuts, Basics of Window Setup, Notepad, Window Accessories

B. MICROSOFT OFFICE 2007 AND LATEST VERSIONS

Word Processing

Word processing concepts: saving, closing, Opening an existing document, Selecting text, Editing text, Finding and replacing text, printing documents, Creating and Printing Merged Documents, Character and Paragraph Formatting, Page Design and Layout. Editing and Checking. Correcting spellings. Handling Graphics, Creating Tables and Charts, Document Templates and Wizards, Mail merge and Macros.

Microsoft Excel (Spreadsheet)

Spreadsheet Concepts, Creating, Saving and Editing a Workbook, Inserting, Deleting Work Sheets, entering data in a cell / formula Copying and Moving from selected cells, handling operators in Formulae, Functions: Mathematical, Logical, statistical, text, financial, Date and Time functions, Using Function Wizard. Formatting a Worksheet: Formatting Cells changing data alignment, changing date, number, character or currency format, changing font, adding borders and colors, Printing worksheets, Charts and Graphs – Creating, Previewing, Modifying Charts. Integrating word processor, spread sheets, web pages. Pivot table, goal seek, Data filter and scenario manager

(4 Lectures)

Creating, Opening and Saving Presentations, Creating the Look of Your Presentation, Working in Different Views, Working with Slides, Adding and Formatting Text, Formatting Paragraphs, Drawing and Working with Objects, Adding Clip Art and other pictures, Designing Slide Shows, Running and Controlling a Slide Show, Printing Presentations. Creating photo album, Rehearse timing and record narration. Master slides. (3 Lectures)

Reference Books

- □ Nishit Mathur, Fundamentals of Computer , Aph publishing corporation(2010)
- □ Misty E. Vermaat,.Microsoft word 2013 1st Edition (2013).

Microsoft Power Point (Presentation Package)

- □ Satish Jain, M.Geeta, MS- Office 2010 Training Guide, BPB publication (2010)
- □ Joan Preppernau, Microsoft PowerPoint 2016 step by step, Microsoft press(2015)
- Douglas E Corner, The Internet Book 4th Edition, prentice –Hall(2009)
- \Box Faithe wempen, word 2016 in depth 1st edition, que publishing(2015)

□ Steven welkler, Office 2016 for beginners, Create Space Independent publishing Plateform (2016)

(3 Lectures)

(2 Lectures)

(3 Lectures)

RANCHI UNIVERSITY

A. MS-WORD LAB ASSIGNMENT

1. Write down the following Paragraph OR any one provided by your teacher;

Without a doubt, the Internet is one of the most important inventions of modern times. The Internet is a global interconnected computer networks which allow each connected computer to share and exchange information with each other. The origins of the Internet can be traced to the creation of Advanced Research Projects Agency Network (ARPANET) as a network of computers under the auspices of the U.S. Department of Defense in 1969.

Apply following effects on The paragraph:

- i. Paragraph **font-size** and **font-type** must be 12 Verdana.
- ii. Paragraph **alignment** must be justified and double line spacing.
- iii. **Highlight** the "(ARPANET)" with green color.
- iv. Make the "Internet" keywords Bold and Italic.
- v. Insert any "WordArt" and a symbol to your document.
- vi. Insert a **clipart** to your document.
- vii. Add following lines to your document: Internet, Intranet, Extranet, URL, WWW, Networking, Protocols, HTTP, TCP/IP
- **2.** Create a Table of following fields:

Name, Surname, Age, Gender, Job and apply the following effects

- i. Insert 10 records
- ii. Font size should be 12
- iii. Title size should be 14
- iv. Font type should be Times new Roman
- v. Title color should be blue
- vi. Text color should be black
- vii. Table border should be 2

3. Write a letter on 'Road Safety' and send to 'Multiple Recipients' using mail merge.

4. Type the paragraph given below:

Today, the Internet is a public, cooperative and self-sustaining facility accessible to hundreds of millions of people worldwide. Physically, the Internet uses a portion of the total resources of the currently existing public telecommunication networks. Technically, what distinguishes the Internet is its use of a set of protocols called TCP/IP (for Transmission Control Protocol/Internet Protocol). Two recent adaptations of Internet technology, the intranet and the extranet, also make use of the TCP/IP protocol. Today, the Internet is a public, cooperative and self-sustaining facility accessible to hundreds of millions of people worldwide. Physically, the Internet uses a portion of the total resources of the currently existing public telecommunication networks. Technically, what distinguishes the Internet is its use of a set of protocols called TCP/IP (for Transmission Control Protocol/ Internet Protocol). Two recent adaptations of Lecommunication networks. Technically, what distinguishes the Internet is its use of a set of protocols called TCP/IP (for Transmission Control Protocol/ Internet Protocol). Two recent adaptations of Internet technology, the intranet and the extranet, also make use of the TCP/IP protocol.

Apply the following:

Session 2019-22 Onwards

- i. Change Internet into Internets at a time
- ii. Heilight TCP/IP in red color
- iii. Replace protocol into protocols
- iv. Find the word "Public"

B. MICROSOFT EXCEL LAB ASSIGNMENT

Basic Formatting and Spreadsheet Manipulation

- 1. Add rows and columns to an existing spreadsheet
- 2. Reformat data (center, comma and currency styles, bold, text color)
- 3. Work with a simple formula (product) and function (sum)

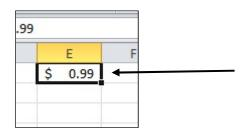
Assignment

- 1. Create a workbook as shown below.
- 2. To enter new rows or columns, simply click on the row or column header to select the whole row or column. Then right click with the mouse and choose insert.
- Add the new row for S Spade with the data that's shown below (between the original rows 7 and 8).
- 4. Add a column for gender and the data as shown below (between the original columns A and B). Enter the appropriate gender for yourself in the last row.

Α	В	С	D
Name	Male/Female	Genre	Number of Songs
J Smith	F	Blues	50
B Doe	М	Country	110
S Spade	F	Country	200
F Zappa	М	Blues	1400
F Zappa	М	Alternative	2300
J Smith	F	Alternative	150
S Spade	F	Blues	1000
B Doe	М	Blues	75
yourname	М	Blues	800

- 5. Center the data in columns B and C. Do this by selecting the whole column and click the center icon on the ribbon.
- 6. Bold the data in row 1, the column headings (ensure that the data all remains visible within the column boundaries).
- 7. Change the font color for row 1 to Blue.
- 8. Change the format of the data in column D to comma style (no decimal places showing). There is an icon on the home tab that sets it to comma style easily.
- 9. Add two new column labels to the right of the current columns; **Unit Price** and **Total Cost**. (They will be in columns E and F.) These two columns of data should be currency type so that the dollar sign is shown. There is an icon to quickly format the selected column as currency type.
- 10. All tunes are \$.99, so enter that value for all rows in Column E. You can copy quickly by using the **Auto Fill** handle and drag that amount down. When you over your mouse over the tiny square in the bottom right hand corner of the active cell, your mouse shape will become a skinny plus sign, and you can click and drag that cell to make a copy.

Session 2019-22 Onwards



- Calculate Total Cost (column F) as *column D times Column E*. You will type in a formula like this into cell F2: <u>=D2*E2</u> (Be sure to begin the formula with an equal sign)
- 12. Use the AutoFill (skinny plus sign) again to copy the formula down column F; down to F10. Double check the picture below to make sure yours has the correct values
- Add a border to all of the cells (A1-f10) using the Borders tool in the Fonts group on the Home Tab.
- 14. Change the page layout to landscape. Do this by clicking the Page Layout tab on the ribbon and then to Orientation to Landscape.
- 15. Save the file.
- 16. Click in cell F11 and Use the sum function or the shortcut icon that looks like Σ to get the total of the Total Cost column.
- 17. Ensure that the data is all visible within the column boundaries. Make the columns wider if needed.

Name	Male/Female	Genre	Number of Songs	Unit Price	Total Cos
J Smith	F	Blues	50	\$ 0.99	\$ 49.5
B Doe	М	Country	110	\$ 0.99	\$ 108.9
S Spade	F	Country	200	\$ 0.99	\$ 198.0
F Zappa	М	Blues	1,400	\$ 0.99	\$ 1,386.0
F Zappa	М	Alternative	2,300	\$ 0.99	\$ 2,277.0
S Spade	F	Blues	1,000	\$ 0.99	\$ 990.0
J Smith	F	Alternative	150	\$ 0.99	\$ 148.5
B Doe	М	Blues	75	\$ 0.99	\$ 74.2
yourname	М	Blues	800	\$ 0.99	\$ 792.0
					\$ 6 024 14

18. Save the workbook. Your final spreadsheet should look like the following when printed.

\$ 6,024.15

Create a sample table given below in Excel

- Using formula find Total
- > Find the maximum value using MAX function from the Units column
- Find minimum value from Total column

Order Date	Region	Rep	Item	Units	Unit Cost	Total
1/6/2016	East	Jones	Pencil	95	1.99	189.05
1/23/2016	Central	Kivell	Binder	50	19.99	999.50

COMPUTER APPLICAT	LICATION HONS. CBCS CURRICULUM RANCHI UNIVERS			CBCS CURRICULUM		
2/9/2016	Central	Jardine	Pencil	36	4.99	179.64
2/26/2016	Central	Gill	Pen	27	19.99	539.73
3/15/2016	West	Sorvino	Pencil	56	2.99	167.44
4/1/2016	East	Jones	Binder	60	4.99	299.40
4/18/2016	Central	Andrews	Pencil	75	1.99	149.25
5/5/2016	Central	Jardine	Pencil	90	4.99	449.10
5/22/2016	West	Thompson	Pencil	32	1.99	63.68
6/8/2016	East	Jones	Binder	60	8.99	539.40
6/25/2016	Central	Morgan	Pencil	90	4.99	449.10
7/12/2016	East	Howard	Binder	29	1.99	57.71
7/29/2016	East	Parent	Binder	81	19.99	1,619.19
8/15/2016	East	Jones	Pencil	35	4.99	174.65
9/1/2016	Central	Smith	Desk	2	125.00	250.00
9/18/2016	East	Jones	Pen Set	16	15.99	255.84
10/5/2016	Central	Morgan	Binder	28	8.99	251.72
10/22/2016	East	Jones	Pen	64	8.99	575.36
11/8/2016	East	Parent	Pen	15	19.99	299.85
11/25/2016	Central	Kivell	Pen Set	96	4.99	479.04
12/12/2016	Central	Smith	Pencil	67	1.29	86.43
12/29/2016	East	Parent	Pen Set	74	15.99	1,183.26

C. MS-POWERPOINT LAB ASSIGNMENT

Activity 1 : Using Text & Background/Themes

- i. Create one new slide and insert any text.
- ii. To make your slide more attractive, use the themes or background.
- iii. Make sure it apply for every slide not only one slide.

Activity 2 : Apply Custom Animation On Text

- i. Use the custom animation to add effects on your text. Set the text move after you click the mouse.
- ii. If you have more than one text, add effects for each of text.

Activity 3 : Insert Image & WordArt

- i. Insert one new blank slide.
- ii. Choose one pictures or clip art from any source and insert in your new slide.
- iii. Using the WordArt, make a note or title on your picture.
- iv. Use the custom animation again to add effects on your picture and WordArt.

Activity 4 : Insert Text Box

- i. Insert one new blank slide.
- ii. Use the text box to insert one paragraph of text and adjust your text.

Activity 5 : Insert Smart Art

- i. Insert one new blank slide.
- ii. Insert the Smart Art and put your text on the Smart Art.

Activity 6 : Insert Audio

- i. Back to your first slide and insert one audio on that slide. The audio must play automatically when you show your slide.
- ii. Make sure the speaker also not appear when you show your slide. (the icon).

Session 2019-22 Onwards

COMPUTER APPLICATION HONS.

iii. The audio must play when you show alls your slide, not only one slide.

Activity 7 : inserting Video

i. Insert one new slide and insert one short video

Activity 8 : Save File

i. Save your file

Activity 9 : Create Photo Album & Hyperlink

- i. Insert one new slide and put a text ex: "My Photo Album"
- ii. Create one photo album and adjust your text and your photos
- iii. Save your photo album with a new file
- iv. Make a hyperlink to your photo using the text "My Photo Album"

Reference Books:

- \Box Faithe wempen, word 2016 in depth 1st edition, que publishing(2015)
- steven welkler, Office 2016 for bignners, Create Space Independent publishing plateform(2016)
- □ Elaine Marmel, office 2016 simplified, 1st Edition, John wiley and sons Inc(2016)
- □ Patrice-Anne Rutledge, Easy office 2016 1st edition, Que publishing(2016)

II. <u>GENERIC ELECTIVE (GE 3A):</u>

GE3A paper of First subject selected in Sem-I to be studied. Refer Table AI 2.4 for name of papers and for Content in detail refer the Syllabus of Opted Generic Elective Subject.

III. <u>GENERIC ELECTIVE (GE 3B)</u>:

GE3B paper of Second subject selected in Sem-I to be studied. Refer Table AI 2.4 for name of papers and for Content in detail refer the Syllabus of Opted Generic Elective Subject.

25

CBCS CURRICULUM

(Credits: 06)

(Credits: 06)

IV. <u>CORE COURSE -C 5:</u>

Marks : 15 (MSE: 1Hr) + 60 (ESE: 3Hrs) =75

Instruction to Question Setter for

Mid Semester Examination (MSE):

There will be **two** group of questions. **Group A is compulsory** and will contain five questions of **very short answer type** consisting of 1 mark each. **Group B will contain descriptive type** three questions of five marks each, out of which any two are to answer.

CBCS CURRICULUM

End Semester Examination (ESE):

There will be **two** group of questions. **Group A is compulsory** and will contain two questions. **Question No.1 will be very short answer type** consisting of ten questions of 1 mark each. **Question No.2 will be short answer type** of 5 marks. **Group B will contain descriptive type** five questions of fifteen marks each, out of which any three are to answer. **Note:** There may be subdivisions in each question asked in Theory Examinations.

DATA STRUCTURES

Arrays (5 Lectu Single and Multi-dimensional Arrays, Sparse Matrices (Array and Linked Representation)

Stacks

Implementing single / multiple stack/s in an Array; Prefix, Infix and Postfix expressions, Utility and conversion of these expressions from one to another; Applications of stack; Limitations of Array representation of stack

Linked Lists

Singly, Doubly and Circular Lists (Array and Linked representation); Normal and Circular representation of Stack in Lists; Self Organizing Lists; Skip Lists

Queues

Array and Linked representation of Queue, De-queue, Priority Queues

Recursion

Developing Recursive Definition of Simple Problems and their implementation; Advantages and Limitations of Recursion; Understanding what goes behind Recursion (Internal Stack

Trees

Introduction to Tree as a data structure; Binary Trees (Insertion, Deletion, Recursive and Iterative Traversals on Binary Search Trees); Threaded Binary Trees (Insertion, Deletion, Traversals); Height-Balanced Trees (Various operations on AVL Trees).

Searching and Sorting

Linear Search, Binary Search, Comparison of Linear and Binary Search, Selection Sort, Insertion Sort, Insertion Sort, Shell Sort, Comparison of Sorting Techniques

Hashing

Introduction to Hashing, Deleting from Hash Table, Efficiency of Rehash Methods, Hash Table Reordering, Resolving collusion by Open Addressing, Coalesced Hashing, Separate Chaining, Dynamic and Extendible Hashing, Choosing a Hash Function, Perfect Hashing Function

Reference Books:

- $\hfill\square$ Data Structures using C", by Y.Kanetkar.
- Data structure by R.B Patel
- Data structures using C by A.M Padma Reddy

Theory: 60 Lectures (5 Lectures)

(5 Lectures)

(5 Lectures)

(10 Lectures)

(5 lectures)

(20 Lectures)

(5 Lectures)

(5 Lectures)

26

Pass Marks: Th (MSE +ESE) = 30

V. **CORE COURSE -C 6:** Marks : 15 (MSE: 1Hr) + 60 (ESE: 3Hrs) =75

Instruction to Question Setter for

Mid Semester Examination (MSE):

There will be two group of questions. Group A is compulsory and will contain five questions of very short answer type consisting of 1 mark each. Group B will contain descriptive type three questions of five marks each, out of which any two are to answer.

End Semester Examination (ESE):

There will be two group of questions. Group A is compulsory and will contain two questions. Question No.1 will be very short answer type consisting of ten questions of 1 mark each. Question No.2 will be short answer type of 5 marks. Group B will contain descriptive type five questions of fifteen marks each, out of which any three are to answer.

Note: There may be subdivisions in each question asked in Theory Examinations.

OPERATING SYSTEMS

1. Introduction

Basic OS functions, resource abstraction, types of operating systems-multiprogramming systems, batch systems, time sharing systems; operating systems for personal computers & workstations, process control & real time systems.

2. Operating System Organization

Processor and user modes, kernels, system calls and system programs.

3. Process Management

System view of the process and resources, process abstraction, process hierarchy, threads, threading issues, thread libraries; Process Scheduling, non-pre-emptive and pre-emptive scheduling algorithms; concurrent and processes, critical section, semaphores, methods for inter-process communication; deadlocks.

Physical and virtual address space; memory allocation strategies -fixed and variable partitions, paging, segmentation, virtual memory

5. File and I/O Management

Directory structure, file operations, file allocation methods, device management.

6. Protection and Security

Policy mechanism, Authentication, Internal access Authorization.

Reference Books:

- □ A Silberschatz, P.B. Galvin, G. Gagne, Operating Systems Concepts, 8Edition, John Wiley Publications 2008.
- □ A.S. Tanenbaum, Modern Operating Systems, 3rd Edition, Pearson Education 2007.
- □ Gagne galvin, Operating Systems: 10th Edition .
- U. Stallings, Operating Systems, Internals & Design Principles, 5th Edition, Prentice Hall of India. 2008

Theory: 60 Lectures

(10 Lectures)

(20 Lectures)

(6 Lectures)

(4 Lectures)

27

(10 Lectures)

CBCS CURRICULUM

RANCHI UNIVERSITY (Credits: Theory-04, Practicals-01)

Pass Marks: Th (MSE +ESE) = 30

Marks : 15 (MSE: 1Hr) + 60 (ESE: 3Hrs) =75

Instruction to Question Setter for

Mid Semester Examination (MSE):

There will be two group of questions. Group A is compulsory and will contain five questions of very short answer type consisting of 1 mark each. Group B will contain descriptive type three questions of five marks each, out of which any two are to answer.

End Semester Examination (ESE):

There will be two group of questions. Group A is compulsory and will contain two questions. Question No.1 will be very short answer type consisting of ten questions of 1 mark each. Question No.2 will be short answer type of 5 marks. Group B will contain descriptive type five questions of fifteen marks each, out of which any three are to answer.

Note: There may be subdivisions in each question asked in Theory Examinations.

COMPUTER NETWORKS THEORY

1. Introduction to Computer Networks

Network definition; network topologies; network classifications; network protocol; layered network architecture; overview of OSI reference model; overview of TCP/IP protocol suite.

2. Data Communication Fundamentals and Techniques

Analog and digital signal; data-ratelimits; digital to digital line encoding schemes; pulse code modulation; parallel and serial transmission; digital to analog modulation-; multiplexing techniques-FDM, TDM; transmission media.

3. Networks Switching Techniques and Access mechanisms

(10 Lectures) Circuit switching; packets witching- connectionless datagram switching, connection-oriented virtual circuit switching; dial-up modems; digital subscriber line; cable TV for data transfer.

4. Data Link Layer Functions and Protocol

Error detection and error correction techniques ;data-link control- framing and flow control; error recovery protocols- stop and wait ARQ, go-back-n ARQ; Point to Point Protocol on Internet.

5. Multiple Access Protocol and Networks

CSMA/CD protocols; Ethernet LANS; connecting LAN and back-bone networks- repeaters, hubs, switches, bridges, router and gateways;

6. Networks Layer Functions and Protocols

Routing; routing algorithms; network layer protocol of Internet- IP protocol, Internet control protocols.

7. Transport Layer Functions and Protocols

Transport services- error and flow control, Connection establishment and release- three way handshake;

8. Overview of Application layer protocol

Overview of DNS protocol; overview of WWW & HTTP protocol.

Reference Books:

B. A. Forouzan: Data Communications and Networking, Fourth edition, THM, 2007.

□ S. Tanenbaum: Computer Networks, Fourth edition, PHI, 2002

(10 Lectures)

(5 Lectures)

(6 Lectures)

(6 Lectures)

(5 Lectures)

28

Theory: 60 Lectures

(8 Lectures)

(10 Lectures)

Marks : Pr (ESE: 3Hrs)=75

Pass Marks: Pr (ESE) = 30

Instruction to Question Setter for

Practical Examination (ESE Pr)

There will be **three** group of questions in Practical Examination of 3Hrs **Group A having questions from CORE PAPER** 5(CC5) will contain four questions, out of which any two are to be answered **Group B having questions from CORE PAPER 6(CC6)** will contain four questions, out of which any two are to be answered **Group C having questions from CORE PAPER 7(CC7)** will contain two questions, out of which any one is to be answered.

<u>*Lab*</u>: Student have to Answer the given questions on Answer booklet and execute the answered programs/steps in computer with standard output.

<u>Assignment</u>: The Assignment should be hand written in A4 size paper. First three pages (i.e. front page + acknowledgment + index) & Bibliography may be printout.

Marks Distribution:

LAB(Experiment + Answer script)	= 45 marks
Assignment	=15 marks
Viva-voce	=15 marks

COMPUTER PRACTICAL- C 5 LAB

- 1. Write a program to search an element from a list. Give user the option to perform Linear or Binary search. Use Template functions.
- 2. WAP using templates to sort a list of elements. Give user the option to perform sorting using Insertion sort, Bubble sort or Selection sort.
- 3. Implement Linked List using templates. Include functions for insertion, deletion and search of a number, reverse the list and concatenate two linked lists (include a function and also overload operator +).
- 4. Implement Doubly Linked List using templates. Include functions for insertion, deletion and search of a number, reverse the list.
- 5. Implement Circular Linked List using templates. Include functions for insertion, deletion and search of a number, reverse the list.
- 6. Perform Stack operations using Linked List implementation.
- 7. Perform Stack operations using Array implementation. Use Templates.
- 8. Perform Queues operations using Circular Array implementation. Use Templates.
- 9. Create and perform different operations on Double-ended Queues using Linked List implementation.
- 10. WAP to calculate factorial and to compute the factors of a given no. (i)using recursion, (ii) using iteration
- 11. WAP to display fibonacci series (i)using recursion, (ii) using iteration
- 12. WAP to calculate GCD of 2 number (i) with recursion (ii) without recursion
- 13. WAP to create a Binary Search Tree and include following operations in tree:
 - a. Insertion (Recursive and Iterative Implementation)
 - b. Deletion by copying
 - c. Deletion by Merging
 - d. Search a no. in BST
 - e. Display its preorder, postorder and inorder traversals Recursively
 - f. Display its preorder, postorder and inorder traversals Iteratively
 - g. Display its level-by-level traversals
 - h. Count the non-leaf nodes and leaf nodes
 - i. Display height of tree
 - j. Create a mirror image of tree
 - k. Check whether two BSTs are equal or not

COMPUTER APPLICATION HONS. CBCS CURRICULUM COMPUTER PRACTICAL- C 6 LAB

- 1. Write a program (using *fork()* and/or *exec()* commands) where parent and child execute:
 - a. same program, same code.
 - b. same program, different code.-
 - c. before terminating, the parent waits for the child to finish its task.
- 2. Write a program to report behaviour of Linux kernel including kernel version, CPU type and model. (CPU information)
- 3. Write a program to report behaviour of Linux kernel including information on configured memory, amount of free and used memory. (memory information)
- 4. Write a program to print file details including owner access permissions, file access time, where file name given as argument.
- 5. Write a program to copy files using system calls.
- 6. Write program to implement FCFS scheduling algorithm.
- 7. Write program to implement Round Robin scheduling algorithm.
- 8. Write program to implement SJF scheduling algorithm.
- 9. Write program to implement non-preemptive priority based scheduling algorithm.
- 10. Write program to implement preemptive priority based scheduling algorithm.
- 11. Write program to implement SRJF scheduling algorithm.
- 12. Write program to calculate sum of n numbers using *thread* library.
- 13. Write a program to implement first-fit, best-fit and worst-fit allocation strategies.

COMPUTER PRACTICAL-C 7 LAB

60 Lectures

SECTION I

- 1. Explain the following networking protocols with their syntax. Ping, ipstat, http, ftp, ip config, netstat, lpr.
- 2. Configure TCP
- 3. Configure Router
- 4. Configure Remote Machine
- 5. Internetworking devices:- NIC, Modems, Repeaters, Routers, Hubs, Bridges, Switches and Gateways.

SECTION II

- 1. Simulate Cyclic Redundancy Check (CRC) error detection algorithm for noisy channel.
- 2. Simulate and implement stop and wait protocol for noisy channel.
- 3. Simulate and implement go back n sliding window protocol.
- 4. Simulate and implement selective repeat sliding window protocol.
- 5. Simulate and implement distance vector routing algorithm
- 6. Simulate and implement Dijkstra algorithm for shortest path routing.

SEMESTER IV

Total 100 x 6 = 600 Marks

(Credits: Theory-02)

Pass Marks ESE = 40

Marks : 75 (ESE: 3Hrs) + 25 (Pr 3Hrs) =100

Guidelines to Examiners for

I.

End Semester Theory Examination (ESE): F.M.=75

There will be two group of questions. Group A is compulsory and will contain two questions. Question No.1 will be very short answer type consisting of ten questions of 1 mark each. Question No.2 will be short answer type of 5 marks. Group B will contain descriptive type six questions of fifteen marks each, out of which any four are to answer.

Note: There may be subdivisions in each question asked in Theory Examinations.

SKILL ENHANCEMENT COURSE SEC 2:

End Semester Practical Examination (ESE Pr): Viva-voce /Assignment/Lab work, F.M.=25

HTML PROGRAMMING **Unit-I: Introduction** (1L)**Unit-II: The Basics** (2L) • The Head, the Body Colors, Attributes Lists, ordered and unordered Unit-III: Links (3L) • Introduction • Relative Links, Absolute Links • Link Attributes • Using the ID Attribute to Link Within a Document **Unit-IV: Images** (2L)• Putting an Image on a Page • Using Images as Links • Putting an Image in the Background Unit V: – Tables (4L) • Creating a Table • Table Headers o Captions Spanning Multiple Columns • • Styling Table Unit VI – Forms (3L) • Basic Input and Attributes • Other Kinds of Inputs • Styling forms with CSS Where To Go From Here • **Reference Books**

□ Virginia DeBolt, Integrated HTML and CSS A Smarter, Faster Way to Learn Wiley / Sybex, 2006

□ Cassidy Williams, Camryn Williams Introduction to HTML and CSS, O'Reilly, 2015

6 Papers

RANCHI UNIVERSITY

Theory: 15 Lectures

31

PHP PROGRAMMING	Theory: 15 Lectures
1. Introduction to PHP	(3 L)
PHP introduction, inventions and versions, important tools and software	requirements (like
Web Server, Database, Editors etc.)	•
PHP with other technologies, scope of PHP	
Basic Syntax, PHP variables and constants	
Types of data in PHP, Expressions, scopes of a variable (local, global)	
PHP Operators : Arithmetic, Assignment, Relational, Logical operators,	Bitwise, ternary
and MOD operator.	•
PHP operator Precedence and associativity	
2. Handling HTML from with PHP	(2L)
Capturing Form Data	
GET and POST form methods	
Dealing with multi value fields	
Redirecting a form after submission	
3. PHP conditional events and Loops	(2L)
PHP IF Else conditional statements (Nested IF and Else)	
Switch case, while ,For and Do While Loop	
Goto, Break, Continue and exit	
4. PHP Functions:	(3 L)
Function, Need of Function, declaration and calling of a function	
PHP Function with arguments, Default Arguments in Function	
Function argument with call by value, call by reference	
Scope of Function Global and Local	
5. String Manipulation and Regular Expression:	(3 L)
Creating and accessing String, Searching & Replacing String	
Formatting, joining and splitting String, String Related Library functions	
Use and advantage of regular expression over inbuilt function	
Use of preg_match(), preg_replace(), preg_split() functions in regular ex	pression Reference
6. Array: (2L)	
Anatomy of an Array, Creating index based and Associative array, Acce	
Looping with Index based array, with associative array using each() and	foreach()
Some useful Library function	
Reference Books: Steven Holzner, "PHP: The Complete Reference Paperback", McGraw Hill Educe 	nation (India) 2007
 Steven Holzner, Thr. The Complete Reference Paperback, McGraw Thin Educe Timothy Boronczyk, Martin E. Psinas, "PHP and MYSQL (Create-Modify-Reus 	
Limited, 2008.	c), whey man invate
□ Robin Nixon, "Learning PHP, MySQL, JavaScript, CSS & HTML5", 3rd Edition	n Paperback,
O'reilly, 2014.	•
□ Luke Welling, Laura Thompson, PHP and MySQL Web Development", 4th Edit	tion, Addition
Paperback, Addison-Wesley Professsional,2008.	
David Sklar, Adam Trachtenberg, "PHP Cookbook: Solutions & Examples for P 2014.	HP Programmers",

Marks : Pr (ESE: 3Hrs)=25

Pass Marks: Pr (ESE) = 10

Instruction to Question Setter for

Practical Examination (ESE)

There will be **four** questions in Practical Examination of 3Hrs. from **SKILL ENHANCEMENT PAPER 2 (SEC2)** out of which any two are to be answered.

<u>*Lab*</u>: Student have to Answer the given questions on Answer booklet and execute the answered programs/steps in computer with standard output.

<u>Assignment</u>: The Assignment should be hand written in A4 size paper. First three pages (i.e. front page + acknowledgment + index) & Bibliography may be printout.

Marks Distribution:

LAB(Experiment + Answer script)	= 15 marks
Assignment	=05 marks
Viva-voce	=05 marks

SOFTWARE LAB BASED ON HTML:

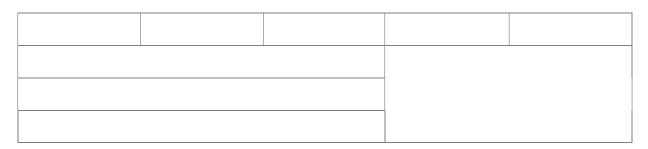
Q1. Create an HTML document with the following formatting options:

- I. Bold
- II. Italics
- III. III.Underline
- IV. Headings (Using H1 to H6 heading styles)
- V. Font (Type, Size and Color)
- VI. Background (Colored background/Image in background)
- VII. Paragraph
- VIII. Line Break
 - IX. Horizontal Rule
 - X. Pre tag

Q2. Create an HTML document which implements Internal linking as well as External linking.

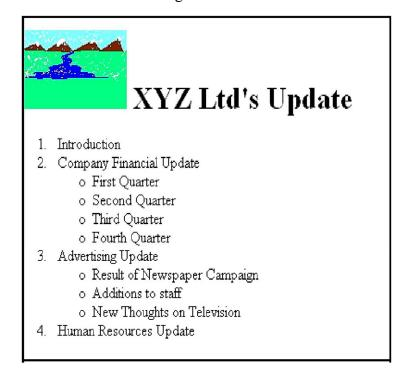
Q3. Create a table using HTML which consists of columns for Roll No., Student's name and grade.

Result				
Roll No.	Grade			



Q5. Create an HTML document which consists of:

- I. Ordered List
- II. Unordered List
- III. Nested List
- IV. Image



- A. Saftey Considerations
 - 1. Body substance isolation
 - 2. Sense safty
 - 3. Initial size-up
- B. Intitial Patient Assessment
 - 1. General Impression
 - 2. Unresponsiveness
 - i. Alert to person, place and time
 - ii. Verbal response to audible stimuli
 - iii. Pain evokes verbal or physical response
 - iv. Unresponsive to all stimuli
- C. Patient Critical Needs
 - 1. Airway
 - 2. Breathing
 - i. Use oxygen if indicated
 - ii. Consider use of assisting with bag value mask
 - 3. Circulation
 - 4. Bleeding

Session 2019-22 Onwards

Q. 6.Create a form using HTML which has the following types of controls:

- I. Text Box
- II. Option/radio buttons
- III. Check boxes
- IV. Reset and Submit buttons

Interested in receiving daily small updates of all latest News? Well, now you can. And best of all, it is free! Just fill out this form and submit it by clicking the "send it In" button. We will put you on our mailing list and you will receive your first email in 3-5 days. Please fill the following boxes to help us send the emails and our news letter: First Name: Last Name: Business: We must have a correct e-mail address to send you the news letter: Email: How did you hear about XYZ News Magazine and Emails? \odot Here on the Web \bigcirc In a magazine \bigcirc Television \bigcirc Other Would you like to be on our regular mailing list? \blacksquare Xee, we louge invite senails.	ubscribe to XYZ News Magazine and Emails
First Name: Last Name: Business: We must have a correct e-mail address to send you the news letter: Email: How did you hear about XYZ News Magazine and Emails? I here on the Web In a magazine Television Other Would you like to be on our regular mailing list?	d submit it by clicking the "send it In" button. We will put you on our mailing list and you will receive your first email in 3-5
First Name: Last Name: Business: We must have a correct e-mail address to send you the news letter: Email: How did you hear about XYZ News Magazine and Emails? I here on the Web In a magazine Television Other Would you like to be on our regular mailing list?	
Last Name: Business: We must have a correct e-mail address to send you the news letter: Email: How did you hear about XYZ News Magazine and Emails? Television O Other Would you like to be on our regular mailing list?	
Business: We must have a correct e-mail address to send you the news letter: Email: How did you hear about XYZ News Magazine and Emails? Here on the Web In a magazine Television Other Would you like to be on our regular mailing list?	
We must have a correct e-mail address to send you the news letter: Email: How did you hear about XYZ News Magazine and Emails? • Here on the Web O In a magazine O Television O Other Would you like to be on our regular mailing list?	
Email: How did you hear about XYZ News Magazine and Emails? Here on the Web O In a magazine O Television O Other Would you like to be on our regular mailing list?	
How did you hear about XYZ News Magazine and Emails? Here on the Web In a magazine Television Other Would you like to be on our regular mailing list?	e must have a correct e-mail address to send you the news letter:
	nadi:
Would you like to be on our regular mailing list?	w did you hear about XYZ News Magazine and Emails?
	Here on the Web OIn a magazine OTelevision OOther
Vec we have make smalle	ould you like to be on our regular mailing list?
E i co, we to be juint entand	Yes, we love junk emails

Q.7 Create HTML documents (having multiple frames) in the following formats:

FRA	AME 1
FRA	AME 2

FRA	ME 1
FRAME 2	FRAME 3

SOFTWARE LAB BASED ON PHP PROGRAMMING:

- 1. Create a PHP page using functions for comparing three integers and print the largest number.
- 2. Write a function to calculate the factorial of a number (non-negative integer). The function accept the number as an argument.
- 3. WAP to check whether the given number is prime or not.
- 4. Create a PHP page which accepts string from user. After submission that page displays the reverse of provided string.
- 5. Write a PHP function that checks if a string is all lower case.
- 6. Write a PHP script that checks whether a passed string is palindrome or not? (A palindrome is word, phrase, or sequence that reads the same backward as forward, e.g., madam or nurses run)
- 7. WAP to sort an array.
- 8. Write a PHP script that removes the whitespaces from a string.
 - a. Sample string : 'The quick " " brown
 - b. fox' Expected Output :
 - c. Thequick""brownfox
- 9. Write a PHP script that finds out the sum of first n odd numbers.
- 10. Create a login page having user name and password. On clicking submit, a welcome message should be displayed if the user is already registered (i.e.name is present in the database) otherwise error message should be displayed.
- 11. Write a simple PHP program to check that emails are valid

II. <u>GENERIC ELECTIVE (GE 4A):</u>

GE4A paper of First subject selected in Sem-I to be studied. Refer Table AI 2.4 for name of papers and for Content in detail refer the Syllabus of Opted Generic Elective Subject.

CBCS CURRICULUM

III. <u>GENERIC ELECTIVE (GE 4B)</u>:

GE4B paper of Second subject selected in Sem-I to be studied. Refer Table AI 2.4 for name of papers and for Content in detail refer the Syllabus of Opted Generic Elective Subject.

IV. <u>CORE COURSE -C 8:</u>

Marks : 15 (MSE: 1Hr) + 60 (ESE: 3Hrs) = 75 Pass Marks: Th (MSE + ESE) = 30

Instruction to Question Setter for

Mid Semester Examination (MSE):

There will be **two** group of questions. Group A is compulsory and will contain five questions of very short answer type consisting of 1 mark each. Group B will contain descriptive type three questions of five marks each, out of which any two are to answer.

End Semester Examination (ESE):

There will be two group of questions. Group A is compulsory and will contain two questions. Question No.1 will be very short answer type consisting of ten questions of 1 mark each. Question No.2 will be short answer type of 5 marks. Group B will contain descriptive type five questions of fifteen marks each, out of which any three are to answer. Note: There may be subdivisions in each question asked in Theory Examinations.

DESIGN AND ANALYSIS OF ALGORITHMS

1. Introduction (5 Lectures) Basic Design and Analysis techniques of Algorithms, Correctness of Algorithm.

2. Algorithm Design Techniques

Iterative techniques, Divide and Conquer, Dynamic Programming, Greedy Algorithms.

3. Sorting and Searching Techniques

Elementary sorting techniques–Bubble Sort, Insertion Sort, Merge Sort, Advanced Sorting techniques - Heap Sort, Quick Sort, Sorting in Linear Time - Bucket Sort, Radix Sort and Count Sort, Searching Techniques, Medians & Order Statistics, complexity analysis;

- 4. Lower Bounding Techniques Decision Trees
- 5. Balanced Trees Red-Black Trees
- 6. Advanced Analysis Technique Amortized analysis

7. Graphs

Graph Algorithms–Breadth First Search, Depth First Search and its Applications, Minimum Spanning Trees.

Reference Books:

- T.H. Cormen, Charles E. Leiserson, Ronald L. Rivest, Clifford Stein Introduction to Algorithms, PHI, 3rd Edition 2009
- Sarabasse & A.V. Gelder Computer Algorithm Introduction to Design and Analysis, Publisher Pearson 3rd Edition 1999

(8 Lectures)

Lectures: 60

(20 Lectures)

(5 Lectures)

(5 Lectures)

(7 Lectures)

(5 Lectures)

37

(Credits: 06)

(Credits: 06)

(Credits: Theory-04, Practicals-02)

V.

CBCS CURRICULUM

RANCHI UNIVERSITY

(Credits: Theory-04, Practicals-02)

Pass Marks: Th (MSE +ESE) = 30

Marks : 15 (MSE: 1Hr) + 60 (ESE: 3Hrs) =75

CORE COURSE -C 9:

Instruction to Question Setter for

Mid Semester Examination (MSE):

There will be two group of questions. Group A is compulsory and will contain five questions of very short answer type consisting of 1 mark each. Group B will contain descriptive type three questions of five marks each, out of which any two are to answer.

End Semester Examination (ESE):

There will be two group of questions. Group A is compulsory and will contain two questions. Question No.1 will be very short answer type consisting of ten questions of 1 mark each. Question No.2 will be short answer type of 5 marks. Group B will contain descriptive type five questions of fifteen marks each, out of which any three are to answer.

Note: There may be subdivisions in each question asked in Theory Examinations.

SOFTWARE ENGINEERING THEORY

1. Introduction

The Evolving Role of Software, Software Characteristics, Changing Nature of Software, Software Engineering as a Layered Technology, Software Process Framework, Framework and Umbrella Activities, Process Models, Capability Maturity Model Integration (CMMI).

2. Requirement Analysis

Software Requirement Analysis, Initiating Requirement Engineering Process, Requirement Analysis and Modeling Techniques, Flow Oriented Modeling, Need for SRS, Characteristics and Components of SRS.

- 3. Software Project Management Estimation in Project Planning Process, Project Scheduling.
- 4. Risk Management (8 Lectures) Software Risks, Risk Identification, Risk Projection and Risk Refinement, RMMM Plan.
- 5. Quality Management (8 Lectures) Quality Concepts, Software Quality Assurance, Software Reviews, Metrics for Process and Projects.
- 6. Design Engineering

Design Concepts, Architectural Design Elements, Software Architecture, Data Design at the Architectural Level and Component Level, Mapping of Data Flow into Software Architecture, Modeling Component Level Design.

7. Testing Strategies & Tactics

Software Testing Fundamentals, Strategic Approach to Software Testing, Test Strategies for Conventional Software, Validation Testing, System testing, Black-Box Testing, White-Box Testing and their type, Basis Path Testing.

Reference Books:

- □ R.S. Pressman, Software Engineering: A Practitioner's Approach (7th Edition), McGraw-Hill, 2009.
- P. Jalote, An Integrated Approach to Software Engineering (2nd Edition), Narosa Publishing House, 2003.
- K.K. Aggarwal and Y. Singh, Software Engineering (2nd Edition), New Age International Publishers, 2008.

(10 Lectures)

(8Lectures)

(8 Lectures)

Lectures: 60; Tutorials: 10

(10 Lectures)

(8 Lectures)

38

CBCS CURRICULUM

RANCHI UNIVERSITY

VI. **CORE COURSE -C 10:**

Marks : 15 (MSE: 1Hr) + 60 (ESE: 3Hrs) =75

Pass Marks: Th (MSE +ESE) = 30

(Credits: Theory-04, Practicals-02)

Instruction to Question Setter for

Mid Semester Examination (MSE):

There will be two group of questions. Group A is compulsory and will contain five questions of very short answer type consisting of 1 mark each. Group B will contain descriptive type three questions of five marks each, out of which any two are to answer.

End Semester Examination (ESE):

There will be two group of questions. Group A is compulsory and will contain two questions. Question No.1 will be very short answer type consisting of ten questions of 1 mark each. Question No.2 will be short answer type of 5 marks. Group B will contain descriptive type five questions of fifteen marks each, out of which any three are to answer.

Note: There may be subdivisions in each question asked in Theory Examinations.

DATABASE MANAGEMENT SYSTEMS

- 1. 1.Introduction (6 Lectures) Characteristics of database approach, data models, database system architecture and data independence.
- 2. 2.Entity Relationship(ER) Modeling (8 Lectures) Entity types, relationships, constraints. 3. 3. Relation data model (20 Lectures) Relational model concepts, relational constraints, relational algebra, SQL queries 4. 4.Database design (15 Lectures) Mapping ER/EER model to relational database, functional dependencies, Lossless decomposition, Normal forms (upto BCNF). 5. Transaction Processing (3 Lectures) ACID properties, concurrency control 6. 6. File Structure and Indexing (8 Lectures) Operations on files, File of Unordered and ordered records, overview of File organizations,

Indexing structures for files(Primary index, secondary index, clustering index), Multilevel indexing using B and B+ trees.

Reference Books:

□ R. Elmasri, S.B. Navathe, Fundamentals of Database Systems 6th Edition, Pearson Education, 2010.

A. Silberschatz, H.F. Korth, S. Sudarshan, Database System Concepts 6th Edition, McGraw Hill, 2010.

Theory: 60 Lectures

RANCHI UNIVERSITY

Pass Marks: Pr (ESE) = 30

COMPUTER PRACTICAL-C 8, C9 & C10 LAB

Marks : Pr (ESE: 3Hrs)=75

Instruction to Question Setter for

Practical Examination (ESE Pr)

There will be three group of questions in Practical Examination of 3Hrs Group A having questions from CORE PAPER 8(CC8) will contain four questions, out of which any two are to be answered Group B having questions from CORE PAPER 10(CC10) will contain four questions, out of which any two are to be answered Group C having questions from CORE PAPER 9(CC9) will contain two questions, out of which any one is to be answered.

<u>*Lab*</u>: Student have to Answer the given questions on Answer booklet and execute the answered programs/steps in computer with standard output.

<u>Assignment</u>: The Assignment should be hand written in A4 size paper. First three pages (i.e. front page + acknowledgment + index) & Bibliography may be printout.

Marks Distribution:

COMPLITED DDACTICAL	CRIAR
Viva-voce	=15 marks
Assignment	=15 marks
LAB(Experiment + Answer script)	= 45 marks

COMPUTER PRACTICAL-C 8 LAB

60 Lectures

DESIGN AND ANALYSIS OF ALGORITHMS

- i. Implement Insertion Sort (The program should report the number of comparisons)
 ii. Implement Merge Sort (The program should report the number of comparisons)
- 2. Implement Heap Sort(The program should report the number of comparisons)
- 3. Implement Randomized Quick sort (The program should report the number of comparisons)
- 4. Implement Radix Sort
- 5. Create a Red-Black Tree and perform following operations on it:
 - i. Insert a node
 - ii. Delete a node
 - iii. Search for a number & also report the color of the node containing this number.
- 6. Write a program to determine the LCS of two given sequences
- 7. Implement Breadth-First Search in a graph
- 8. Implement Depth-First Search in a graph
- 9. Write a program to determine the minimum spanning tree of a graph

For the algorithms at S.No 1 to 3 test run the algorithm on 100 different inputs of sizes varying from 30 to 1000. Count the number of comparisons and draw the graph. Compare it with a graph of nlogn.

60 Lectures

COMPUTER PRACTICAL-C 9 LAB

Understanding SRS (Elements of SRS), Creation of SRS according to IEEE standard.

Case Study of-

- 1. Online Retail Shopping Management System.
- 2. Online Hotel Reservation System.
- 3. Examination & Result Computation System.
- 4. Automatic Internal Assessment System.
- 5. Parking allocation system.
- 6. Whole Sale Management System

COMPUTER PRACTICAL-C 10 LAB

60 Lectures

DATABASE MANAGEMENT SYSTEMS

Create and use the following database schema to answer the given queries.

EMPLOYEE Sch	iema			
Field	Туре	NULL K	EY	DEFAULT
Eno	Char(3)	NO	PRI	NIL
Ename	Varchar(50)	NO		NIL
Job_type	Varchar(50)	NO		NIL
Manager	Char(3)	Yes	FK	NIL
Hire_date	Date	NO		NIL
Dno	Integer	YES	FK	NIL
Commission	Decimal(10,2)	YES		NIL
Salary	Decimal(7,2)	NO		NIL

DEPARTMENT Schema			
Field	Туре	NULL KEY	DEFAULT
Dno	Integer	No PRI	NULL
Dname	Varchar(50)	Yes	NULL
Location	Varchar(50)	Yes	New Delhi

Query List

SECTION-I

- 1. Query to display Employee Name, Job, Hire Date, Employee Number; for each employee with the Employee Number appearing first.
- 2. Query to display unique Jobs from the Employee Table.
- 3. Query to display the Employee Name concatenated by a Job separated by a comma.
- 4. Query to display all the data from the Employee Table. Separate each Column by a comma and name the said column as THE_OUTPUT.
- 5. Query to display the Employee Name and Salary of all the employees earning more than \$2850.
- 6. Query to display Employee Name and Department Number for the Employee No= 7900.
- 7. Query to display Employee Name and Salary for all employees whose salary is not in the range of \$1500 and \$2850.
- 8. Query to display Employee Name and Department No. of all the employees in Dept 10 and Dept 30 in the alphabetical order by name.
- 9. Query to display Name and Hire Date of every Employee who was hired in 1981.
- 10. Query to display Name and Job of all employees who don't have a current Manager.

SECTION-II

- 1. Query to display the Name, Salary and Commission for all the employees who earn commission.
- 2. Sort the data in descending order of Salary and Commission.
- 3. Query to display Name of all the employees where the third letter of their name is _A'.
- 4. Query to display Name of all employees either have two _R's or have two _A's in their name and are either in Dept No = 30 or their Manger's Employee No = 7788.
- 5. Query to display Name, Salary and Commission for all employees whose Commission Amount is 14 greater than their Salary increased by 5%.
- 6. Query to display the Current Date.
- 7. Query to display Name, Hire Date and Salary Review Date which is the 1st Monday after six months of employment.
- 8. Query to display Name and calculate the number of months between today and the date each employee was hired.
- 9. Query to display the following for each employee <E-Name> earns < Salary> monthly but wants < 3 * Current Salary >. Label the Column as Dream Salary.
- 10. Query to display Name with the 1st letter capitalized and all other letter lower case and length of their name of all the employees whose name starts with _J', 'A' and _M'.

COMPUTER APPLICATION HONS.

SEMESTER V

4 Papers

Total 100 x 4 = 400 Marks

(Credits: Theory-04, Practicals-02)

Pass Marks: Th (MSE +ESE) = 30

Marks : 15 (MSE: 1Hr) + 60 (ESE: 3Hrs) =75

B.C.A. SPECIFIC (DSE 1):

Instruction to Question Setter for Mid Semester Examination (MSE):

I.

There will be two group of questions. Group A is compulsory and will contain five questions of very short answer type consisting of 1 mark each. Group B will contain descriptive type three questions of five marks each, out of which any two are to answer.

End Semester Examination (ESE):

There will be two group of questions. Group A is compulsory and will contain two questions. Question No.1 will be very short answer type consisting of ten questions of 1 mark each. Question No.2 will be short answer type of 5 marks. Group **B** will contain descriptive type five questions of fifteen marks each, out of which any three are to answer.

Note: There may be subdivisions in each question asked in Theory Examinations.

INFORMATION SECURITY

1. Introduction

Security, Attacks, Computer Criminals, Security Services, Security Mechanisms.

2. Cryptography

Substitution ciphers, Transpositions Cipher, Confusion, diffusion, Symmetric, Asymmetric Encryption. DES Modes of DES, Uses of Encryption, Hash function, key exchange, Digital Signatures, Digital Certificates.

3. Program Security

Secure programs, Non malicious Program errors, Malicious codes virus, Trap doors, Salami attacks, Covert channels, Control against program

4. Threats.

Protection in OS: Memory and Address Protection, Access control, File Protection, User Authentication.

5. Database Security

Requirements, Reliability, Integrity, Sensitive data, Inference, Multilevel Security.

6. Security in Networks

Threats in Networks, Security Controls, firewalls, Intrusion detection systems, Secure e-mails

7. Administrating Security

Security Planning, Risk Analysis, Organizational Security Policy, Physical Security. Ethical issues in Security: Protecting Programs and data. Information and law.

Reference Books:

- C. P. Pfleeger, S. L. Pfleeger; Security in Computing, Prentice Hall of India, 2006
- □ W. Stallings; Network Security Essentials: Applications and Standards, 4/E, 201

Theory: 60 Lectures



CBCS CURRICULUM

CBCS CURRICULUM

RANCHI UNIVERSITY

II. **B.C.A. SPECIFIC (DSE 2):**

Pass Marks: Th (MSE +ESE) = 30

(Credits: Theory-04, Practicals-02)

Marks : 15 (MSE: 1Hr) + 60 (ESE: 3Hrs) =75

Instruction to Ouestion Setter for

Mid Semester Examination (MSE):

There will be two group of questions. Group A is compulsory and will contain five questions of very short answer type consisting of 1 mark each. Group B will contain descriptive type three questions of five marks each, out of which any two are to answer.

End Semester Examination (ESE):

There will be two group of questions. Group A is compulsory and will contain two questions. Question No.1 will be very short answer type consisting of ten questions of 1 mark each. Question No.2 will be short answer type of 5 marks. Group B will contain descriptive type five questions of fifteen marks each, out of which any three are to answer.

Note: There may be subdivisions in each question asked in Theory Examinations.

CLOUD COMPUTING

Theory: 60 Lectures; Tutorial: 10 (8 lectures)

- 1. Overview of Computing Paradigm Recent trends in Computing : Grid Computing, Cluster Computing, Distributed Computing, Utility Computing, Cloud Computing,
- 2. Introduction to Cloud Computing (7 lectures) Introduction to Cloud Computing, History of Cloud Computing, Cloud service providers, Benefits and limitations of Cloud Computing,
- 3. Cloud Computing Architecture (20 lectures) Comparison with traditional computing architecture (client/server), Services provided at various levels, Service Models- Infrastructure as a Service(IaaS), Platform as a Service(PaaS), Software as a Service(SaaS), How Cloud Computing Works, Deployment Models- Public cloud, Private cloud, Hybrid cloud, Community cloud, Case study of NIST architecture.

4. Case Studies

Case study of Service model using Google App Engine, Microsoft Azure, Amazon EC2, Eucalyptus.

5. Service Management in Cloud Computing

Service Level Agreements(SLAs), Billing & Accounting, Comparing Scaling Hardware: Traditional vs. Cloud, Economics of scaling.

6. Cloud Security

Infrastructure Security- Network level security, Host level security, Application level security, Data security and Storage- Data privacy and security Issues, Jurisdictional issues raised by Data location, Authentication in cloud computing.

Reference Books

- □ Cloud Computing Bible, Barrie Sosinsky, Wiley-India, 2010
- Cloud Computing: Principles and Paradigms, Editors: Rajkumar Buyya, James Broberg, Andrzej M. Goscinski, Wile, 2011
- □ Cloud Computing: Principles, Systems and Applications, Editors: Nikos Antonopoulos, Lee Gillam, Springer, 2012
- Cloud Security: A Comprehensive Guide to Secure Cloud Computing, Ronald L. Krutz, Russell Dean Vines, Wiley-India, 2010
- Gautam Shroff, Enterprise Cloud Computing Technology Architecture Applications, Adobe Reader ebooks available from eBooks.com,2010
- Toby Velte, Anthony Velte, Robert Elsenpeter, Cloud Computing, A Practical Approach, McGraw Hills, 2010.
- Dimitris N. Chorafas, Cloud Computing Strategies, CRC Press, 2010

Session 2019-22 Onwards

44

(13 lectures)

(7 lectures)

(5 lectures)

DISCIPLINE SPECFIC ELECTIVE LAB- DSE 1 & DSE 2 LAB 60 Lectures

Marks : Pr (ESE: 3Hrs)=50

Pass Marks: Pr (ESE) = 20

Instruction to Question Setter for

Practical Examination (ESE)

There will be **two** group of questions in Practical Examination of 3Hrs.. **Group A having questions from DISCIPLINE SPECFIC ELECTIVE PAPER 1(DSE1)** will contain four questions, out of which any two are to be answered **Group B having questions from DISCIPLINE SPECFIC ELECTIVE PAPER 2 (DSE2)** will contain four questions, out of which any two is to be answered.

<u>*Lab*</u>: Student have to Answer the given questions on Answer booklet and execute the answered programs/steps in computer with standard output.

<u>Assignment</u>: The Assignment should be hand written in A4 size paper. First three pages (i.e. front page + acknowledgment + index) & Bibliography may be printout.

Marks Distribution:

LAB(Experiment + Answer script)	= 30 marks
Assignment	=10 marks
Viva-voce	=10 marks

GROUP-A

INFORMATION SECURITY

- 1. Demonstrate the use of Network tools: ping, ipconfig, ifconfig, tracert, arp, netstat, whois
- 2. Use of Password cracking tools : John the Ripper, Ophcrack. Verify the strength of passwords using these tools.
- 3. Perform encryption and decryption of Caesar cipher. Write a script for performing these operations.
- 4. Perform encryption and decryption of a Rail fence cipher. Write a script for performing these operations Use nmap/zenmap to analyse a remote machine.
- 5. Use Burp proxy to capture and modify the message.
- 6. Demonstrate sending of a protected word document.
- 7. Demonstrate sending of a digitally signed document.
- 8. Demonstrate sending of a protected worksheet.
- 9. Demonstrate use of steganography tools.
- 10. Demonstrate use of gpg utility for signing and encrypting purposes.

GROUP-B

CLOUD COMPUTING

- 1. Create virtual machines that access different programs on same platform.
- 2. Create virtual machines that access different programs on different platforms .
- 3. Working on tools used in cloud computing online- a) Storage b) Sharing of data c) manage your calendar, to-do lists, d) a document editing tool
- 4. Exploring Google cloud
- 5. Exploring microsoft cloud
- 6. Exploring amazon cloud

with statements, Creating and Executing SQL Statements, Working with Result Set Objects.

4. JSP

Introduction to Java Server Pages, HTTP and Servlet Basics, The Problem with Servlets, The Anatomy of a JSP Page, JSP Processing, JSP Application Design with MVC, Setting Up the JSP Environment, Implicit JSP Objects, Conditional Processing, Displaying Values, Using an expression to Set an Attribute, Declaring Variables and Methods, Error Handling and Debugging, Sharing Data

3. JDBC

1. Java

2. JavaScript

JDBC Fundamentals, Establishing Connectivity and working with connection interface, Working

Data types, operators, functions, control structures, events and event handling.

(20 lectures)

Between JSP Pages, Requests, and Users, Database Access. 5. Java Beans (10 lectures)

Java Beans Fundamentals, JAR files, Introspection, Developing a simple Bean, Connecting to DB

Reference Books:

□ Ivan Bayross, Web Enabled Commercial Application Development Using Html, Dhtml, javascript, Perl Cgi, BPB Publications, 2009.

- □ Cay Horstmann, BIG Java, Wiley Publication, 3rd Edition., 2009
- □ Herbert Schildt , Java 7, The Complete Reference, , 8th Edition, 2009.
- □ Jim Keogh ,The Complete Reference J2EE, TMH, , 2002.
- □ O'Reilly, Java Server Pages, Hans Bergsten, Third Edition, 2003.

(Credits: Theory-04, Practicals-02)

Marks : 15 (MSE: 1Hr) + 60 (ESE: 3Hrs) =75

CORE COURSE -C 11:

Instruction to Question Setter for

COMPUTER APPLICATION HONS.

III.

Mid Semester Examination (MSE):

There will be two group of questions. Group A is compulsory and will contain five questions of very short answer type consisting of 1 mark each. Group B will contain descriptive type three questions of five marks each, out of which any two are to answer.

End Semester Examination (ESE):

There will be two group of questions. Group A is compulsory and will contain two questions. Question No.1 will be very short answer type consisting of ten questions of 1 mark each. Question No.2 will be short answer type of 5 marks. Group B will contain descriptive type five questions of fifteen marks each, out of which any three are to answer.

Note: There may be subdivisions in each question asked in Theory Examinations.

INTERNET TECHNOLOGIES

Use of Objects, Array and Array List class



Theory: 60 Lectures

(5 lectures)

(15 lectures)

(10 lectures)

Pass Marks: Th (MSE +ESE) = 30

47

CBCS CURRICULUM

RANCHI UNIVERSITY

VII. <u>CORE COURSE -C 12:</u>

Marks : 15 (MSE: 1Hr) + 60 (ESE: 3Hrs) =75

Pass Marks: Th (MSE +ESE) = 30

(Credits: Theory-04, Practicals-02)

Instruction to Question Setter for

Mid Semester Examination (MSE):

There will be **two** group of questions. Group A is compulsory and will contain five questions of very short answer type consisting of 1 mark each. Group B will contain descriptive type three questions of five marks each, out of which any two are to answer.

End Semester Examination (ESE):

There will be **two** group of questions. **Group A is compulsory** and will contain two questions. **Question No.1 will be very short answer type** consisting of ten questions of 1 mark each. **Question No.2 will be short answer type** of 5 marks. **Group B will contain descriptive type** five questions of fifteen marks each, out of which any three are to answer.

Note: There may be subdivisions in each question asked in Theory Examinations.

THEORY OF COMPUTATION

1. 1. Languages

Alphabets, string, language, Basic Operations on language, Concatenation, Kleene Star

2. Finite Automata and Regular Languages

Regular Expressions, Transition Graphs, Deterministics and non-deterministic finite automata, NFA to DFA Conversion, Regular languages and their relationship with finite automata, Pumping lemma and closure properties of regular languages.

3. Context free languages

Context free grammars, parse trees, ambiguities in grammars and languages, Pushdown automata (Deterministic and Non-deterministic), Pumping Lemma, Properties of context free languages, normal forms.

4. 4. Turing Machines and Models of Computations

RAM, Turing Machine as a model of computation, Universal Turing Machine, Language acceptability, decidability, halting problem, Recursively enumerable and recursive languages, unsolvability problems.

Reference Books

- Daniel I.A.Cohen, Introduction to computer theory, John Wiley, 1996
- □ Lewis & Papadimitriou, Elements of the theory of computation, PHI 1997.
- □ Hoperoft, Aho, Ullman, Introduction to Automata theory, Language & Computation –3rd Edition, Pearson Education. 2006
- □ Theory of automata by K.L.P Mishra and N Chandrashekharan

(20 Lectures)

(8 Lectures)

Theory: 60 Lectures; Tutorial: 10

(17 Lectures)

(15 Lectures)

RANCHI UNIVERSITY

COMPUTER PRACTICAL- C 11 & C12 LAB

60 Lectures

Marks :	Pr	(ESE:	3Hrs)=50
---------	----	-------	----------

Pass Marks: Pr (ESE) = 20

Instruction to Question Setter for

Practical Examination (ESE)

There will be **four** questions in Practical Examination of 3Hrs. from **CORE PAPER** out of which any two are to be answered.

<u>*Lab*</u>: Student have to Answer the given questions on Answer booklet and execute the answered programs/steps in computer with standard output.

<u>Assignment</u>: The Assignment should be hand written in A4 size paper. First three pages (i.e. front page + acknowledgment + index) & Bibliography may be printout.

Marks Distribution:

LAB(Experiment + Answer script)	= 30 marks
Assignment	=10 marks
Viva-voce	=10 marks

INTERNET TECHNOLOGIES

Create event driven program for following:

- 1. Print a table of numbers from 5 to 15 and their squares and cubes using alert.
- 2. Print the largest of three numbers.
- 3. Find the factorial of a number n.
- 4. Enter a list of positive numbers terminated by Zero. Find the sum and average of these numbers.
- 5. A person deposits Rs 1000 in a fixed account yielding 5% interest. Compute the amount in the account at the end of each year for n years.
- 6. Read n numbers. Count the number of negative numbers, positive numbers and zeros in the list.

SEMESTER VI

CBCS CURRICULUM

Total 100 x 4 = 400 Marks

Pass Marks: Th (MSE +ESE) = 30 + Pr ESE = 10

(Credits: Theory-04, Practicals-02)

Marks : 15 (MSE: 1Hr) + 60 (ESE: 3Hrs) + 25 (Pr 3Hrs)=100

B.C.A. SPECIFIC (DSE 3):

Instruction to Question Setter for Mid Semester Examination (MSE):

I.

There will be two group of questions. Group A is compulsory and will contain five questions of very short answer type consisting of 1 mark each. Group B will contain descriptive type three questions of five marks each, out of which any two are to answer.

End Semester Examination (ESE):

There will be two group of questions. Group A is compulsory and will contain two questions. Question No.1 will be very short answer type consisting of ten questions of 1 mark each. Question No.2 will be short answer type of 5 marks. Group B will contain descriptive type five questions of fifteen marks each, out of which any three are to answer.

Note: There may be subdivisions in each question asked in Theory Examinations.

NUMERICAL METHODS

1.	Floating point representation and computer arithmetic, Significant digits, Error	
	Local truncation error, Global truncation error, Order of a method, Converg	
	conditions, Efficient computations	(6 Lectures)
2.	Bisection method, Secant method, Regula-Falsi method	(3 Lectures)
3.	Newton-Raphson method, Newton's method for solving nonlinear systems	(3 Lectures)
4.	Gauss elimination method (with row pivoting) and Gauss-Jordan method, Gau	uss Thomas
	method for tridiagonal systems	(6 Lectures)
5.	Iterative methods: Jacobi and Gauss-Seidel iterative methods	(5 Lectures)
6.	Interpolation: Lagrange's form and Newton's form	(4 Lectures)
7.	Finite difference operators, Gregory Newton forward and backward difference	s Interpolation
		(5 Lectures)
8.	Piecewise polynomial interpolation: Linear interpolation, Cubic spline interpo	lation (only
	method), Numerical differentiation: First derivatives and second order derivati	ives, Richardson
	extrapolation	(10 Lectures)
9.	Numerical integration: Trapezoid rule, Simpson's rule (only method), Newton	-Cotes open
	formulas	(5 Lectures)
10.	Extrapolation methods: Romberg integration, Gaussian quadrature, Ordinary d	· · · · · · · · · · · · · · · · · · ·
	Euler's method	(5 Lectures)
11.	Modified Euler's methods: Heun method and Mid-point method, Runge-Kutta	second methods:
	Heun method without iteration, Mid-point method and Ralston's method Class	
	Runge-Kutta method, Finite difference method for linear ODE	(8 Lectures)
Re	fernce Books:	
	 Laurence V. Fausett, Applied Numerical Analysis, Using MATLAB, Pearson, 2/d M.K. Jain, S.R.K. Iyengar and R.K. Jain, Numerical Methods for Scientific and E 	

- Computation, New Age International Publisher, 6/e (2012)
- □ Steven C Chapra, Applied Numerical Methods with MATLAB for Engineers and Scientists, Tata McGraw Hill, 2/e (2010) _____

Theory: 60 Lectures

RANCHI UNIVERSITY

CBCS CURRICULUM

RANCHI UNIVERSITY

COMPUTER PRACTICAL-DSE 3 LAB

60 Lectures

Marks : Pr (ESE: 3Hrs)=25

Pass Marks: Pr (ESE) = 10

Instruction to Question Setter for

Practical Examination (ESE)

There will be **four questions** in Practical Examination of **3Hrs**, from discipline specific elective paper 3(DSE3), out of which **any two are to be answered**

<u>*Lab*</u>: Student have to Answer the given questions on Answer booklet and execute the answered programs/steps in computer with standard output.

<u>Assignment</u>: The Assignment should be hand written in A4 size paper. First three pages (i.e. front page + acknowledgment + index) & Bibliography may be printout.

Marks Distribution:

LAB(Experiment + Answer script)	= 15 marks
Assignment	=05 marks
Viva-voce	=05 marks

NUMERICAL METHODS LAB

- 1. Find the roots of the equation by bisection method.
- 2. Find the roots of the equation by secant/Regula–Falsi method.
- 3. Find the roots of the equation by Newton's method.
- 4. Find the solution of a system of nonlinear equation using Newton's method.
- 5. Find the solution of tridiagonal system using Gauss Thomas method.
- 6. Find the solution of system of equations using Jacobi/Gauss-Seidel method.
- 7. Find the cubic spline interpolating function.
- 8. Evaluate the approximate value of finite integrals using Gaussian/Romberg integration.
- 9. Solve the boundary value problem using finite difference method.
- **Note:** Programming is to be done in any one of Computer Algebra Systems: MATLAB / MATHEMATICA / MAPLE

II. B.C.A. SPECIFIC (DSE 4):

(Credits: -06)

Marks : 50 (OJT1&OJT2) + 50 (LIVE PROJECT) =100 Pass Marks: 20 Th(OJT1+OJT2) +20 PROJECT =40

A. ON JOB TRAINING (OJT):

- OJT is ON JOB TRANING, Student have to do two months (OJT1 One Month + OJT2 One Month) industrial Training from different two IT origination (Reference letter for OJT of must be issued from Concern Department). Student has to produce daily report. In this daily report, Attendee sheet, Work culture and working hour list day by day, must be listed.
- 2. Student alone or in a group of not more than three, shall undertake **One Project Dissertation** approved by the Subject Teacher/H.O.D. of the Department/College concerned. The progress of the Project Dissertation shall be monitored by the faculty members at regular intervals, and followed by Internal Viva Examination of 50 marks.

Academic Credits for training shall be based on following:

A **Power Point presentation** (based on the report) for duration of **10 minutes** should be make. This will be presented in front of examiners. Marks will be awarded on this presentation and documents submitted to the faculty coordinator at the institute.

Students have to submit the following on completion of training to the concern faculty at the college:

- 1. Synopsis submission
- 2. Synopsis Approval will be given within a week from the date of submission.
- 3. Synopsis will be approved by concerned department faculty member.
- 4. Faculty members will be the internal guide of particular group of Students.
- 5. The group size will be minimum of 1 candidate and maximum of 3 candidates.
- 6. Group will present power point presentation in front of panel and submit the project status report within the 15 to 20 days from the date of approval.
- 7. Final Project Submission contains Hard copy, Soft copy & leave letter.

Project hard copy contains

- a) Front page
- b) Certificate of Authenticity
- c) Certificate of job Trainings (job1+job2)
- d) Declaration
- e) Acknowledgement
- f) Table of content/index
- g) Project guidelines (These points are mandatory)
 - (i). Introduction with Company profile.
 - (ii). Vision, mission & objective.
 - (iii). SWOT Analysis.
 - (iv). Chronology of Achievements.
 - (v). Topic introduction & discussion.
 - (vi). Its relevance & implication in company.
 - (vii). Findings.
 - (viii). conclusion
 - (ix). Further enhancement (Suggestion).
 - (x). Bibliography
 - (xi). Reference Website
 - (xii). CD (compact Disc)
- h) The file should be Book Binding .One Project Report for office copy and each candidate must have its own copy.
- 8. Leave Card.

The Training Report will be submitted in the form specified as under:

- a. The typing should be done on both sides of the paper(instead of single side printing)
- b. The font size should be12 with Times New Roman font.
- c. The Training Report may be typed in 1.5 line spacing.
- d. The paper should be A-4size.

Two copies meant for the purpose of evaluation may be bound in paper- and submitted to the approved authority.

Guidelines to Examiners for

Evaluation of OJT (By Internal) may	be as per the following guidelines:
OJT1	= 10 marks
Daily Report1	= 05 marks
OJT2	= 10 marks
Daily Report2	= 05 marks
Presentation Performance	= 10 marks
Viva-voce	= 10 marks

B. PROJECT WORK/ DISSERTATION

- 1. The students will be allowed to work on any project based on the concepts studied in core / elective or skill based elective courses.
- 2. Student have to do a complete project, the technologies (front end + back end) should be chosen among the syllabus, where the front end will be designing & coding portion and back end will be database portion.
- 3. Student have to run the code as a live project and submit CD containing supporting software, frontend and backend coding in proper format.

Guidelines to Examiners for

End Semester Examination (ESE Pr):

Project Evaluation (By Internal & External) may be as per the following guidelines:

Assigned by Internal Guide

Pre Submission	
(Power Point Presentation)	= 10 marks

Assigned	by External	Examiner

= 20 marks
= 10 marks
= 10 marks

III.

Marks : 15 (MSE: 1Hr) + 60 (ESE: 3Hrs) + 25 (Pr 3Hrs)=100

CORE COURSE -C 13:

Instruction to Question Setter for Mid Semester Examination (MSE):

There will be two group of questions. Group A is compulsory and will contain five questions of very short answer type consisting of 1 mark each. Group B will contain descriptive type three questions of five marks each, out of which any two are to answer.

CBCS CURRICULUM

End Semester Examination (ESE):

There will be two group of questions. Group A is compulsory and will contain two questions. Question No.1 will be very short answer type consisting of ten questions of 1 mark each. Question No.2 will be short answer type of 5 marks. Group B will contain descriptive type five questions of fifteen marks each, out of which any three are to answer.

Note: There may be subdivisions in each question asked in Theory Examinations.

ARTIFICIAL INTELLIGENCE

1. Introduction

Introduction to Artificial Intelligence, Background and Applications, Turing Test and Rational Agent approaches to AI, Introduction to Intelligent Agents, their structure, behavior and environment.

2. Problem Solving and Searching Techniques

Problem Characteristics, Production Systems, Control Strategies, Breadth First Search, Depth First Search, Hill climbing and its Variations, Heuristics Search Techniques: Best First Search, A* algorithm, Constraint Satisfaction Problem, Means-End Analysis, Introduction to Game Playing, Min-Max and Alpha-Beta pruning algorithms.

3. Knowledge Representation

Introduction to First Order Predicate Logic, Resolution Principle, Unification, Semantic Nets, Conceptual Dependencies, Frames, and Scripts, Production Rules, Conceptual Graphs. Programming in Logic (PROLOG)

4. Dealing with Uncertainty and Inconsistencies Maintenance System, Default Reasoning, Probabilistic Reasoning, Bayesian Probabilistic Inference, Possible World Representations.

5. Understanding Natural Languages (06 Lectures)Parsing Techniques, Context-Free and Transformational Grammars, Recursive and Augmented Transition Nets.

Reference Books:

- DAN.W. Patterson, Introduction to A.I and Expert Systems PHI, 2007.
- □ Russell &Norvig, Artificial Intelligence-A Modern Approach, LPE, Pearson Prentice Hall, 2nd edition, 2005.
- □ Rich & Knight, Artificial Intelligence Tata McGraw Hill, 2nd edition, 1991.
- □ Ivan Bratko, Prolog Programming for Artificial Intelligence, Addison-Wesley, Pearson Education, 3rd edition, 2000.

(Credits: Theory-04, Practicals-02)

Pass Marks: Th (MSE +ESE) = 30 + Pr ESE = 10

(20 Lectures)

(08 Lectures)Truth

(20 Lectures)

(06 Lectures)

Theory: 60 Lectures

IV.

Marks : 15 (MSE: 1Hr) + 60 (ESE: 3Hrs) + 25 (Pr 3Hrs)=100

CORE COURSE -C 14:

Instruction to Question Setter for

Mid Semester Examination (MSE):

There will be two group of questions. Group A is compulsory and will contain five questions of very short answer type consisting of 1 mark each. Group B will contain descriptive type three questions of five marks each, out of which any two are to answer.

End Semester Examination (ESE):

There will be two group of questions. Group A is compulsory and will contain two questions. Question No.1 will be very short answer type consisting of ten questions of 1 mark each. Question No.2 will be short answer type of 5 marks. Group B will contain descriptive type five questions of fifteen marks each, out of which any three are to answer.

Note: There may be subdivisions in each question asked in Theory Examinations.

COMPUTER GRAPHICS

1. Introduction

Basic elements of Computer graphics, Applications of Computer Graphics.

2. Graphics Hardware

Architecture of Raster and Random scan display devices, input/output devices.

3. Fundamental Techniques in Graphics

Raster scan line, circle and ellipse drawing, thick primitives, Polygon filling, line and polygon clipping algorithms, 2D and 3D Geometric Transformations, 2D and 3D Viewing Transformations (Projections- Parallel and Perspective), Vanishing points.

4. Geometric Modeling

Representing curves & Surfaces.

5. Visible Surface determination Hidden surface elimination.

6. Surface rendering

Illumination and shading models. Basic color models and Computer Animation.

Reference Books:

- □ J.D.Foley, A.Van Dan, Feiner, Hughes Computer Graphics Principles & Practice 2nd edition Publication Addison Wesley 1990.
- D.Hearn, Baker: Computer Graphics, Prentice Hall of India 2008.
- D.F.Rogers Procedural Elements for Computer Graphics, McGraw Hill 1997.
- □ D.F.Rogers, Adams Mathematical Elements for Computer Graphics, McGraw Hill 2nd edition 1989.

(Credits: Theory-04, Practicals-02)

Pass Marks: Th (MSE +ESE) = 30 + Pr ESE = 10

Theory: 60 Lectures

(5 Lectures)

(22 Lectures)

(8 Lectures)

(10 Lectures)

(8 Lectures)

(7 Lectures)

CBCS CURRICULUM

RANCHI UNIVERSITY

COMPUTER PRACTICAL- C 13 & C 14 LAB

Pass Marks: Pr (ESE) = 20

Marks : Pr (ESE: 3Hrs)=50

Instruction to Question Setter for

Practical Examination (ESE)

There will be **two** group of questions in Practical Examination of 3Hrs.. **Group A having questions from CORE PAPER** 13 (CC13) will contain four questions, out of which any two are to be answered **Group B having questions from CORE PAPER 14 (CC14)** will contain two questions, out of which any one is to be answered.

<u>Lab</u>: Student have to Answer the given questions on Answer booklet and execute the answered programs/steps in computer with standard output.

<u>Assignment</u>: The Assignment should be hand written in A4 size paper. First three pages (i.e. front page + acknowledgment + index) & Bibliography may be printout.

Marks Distribution:

LAB(Experiment + Answer script)	= 30 marks
Assignment	=10 marks
Viva-voce	=10 marks

GROUP-A

ARTIFICIAL INTELLIGENCE

- 1. Write a prolog program to calculate the sum of two numbers.
- 2. Write a prolog program to find the maximum of two numbers.
- 3. Write a prolog program to find the nth Fibonacci series.
- 4. Write a prolog program to find the factorial of a number.
- 5. Write a prolog program to implement GCD of 2 numbers.
- 6. Write a prolog program to implement palindrome.
- 7. Write a prolog program to implement reverse (list, reversed list) that reverses list.
- 8. Write a prolog program to implement append for two list.

GROUP-B

COMPUTER GRAPHICS

- 1. Write a program to implement Bresenham's line drawing algorithm.
- 2. Write a program to implement mid-point circle drawing algorithm.

- 3. Write a program to clip a line using Cohen and Sutherland line clipping algorithm.
- 4. Write a program to clip a polygon using Sutherland Hodgeman algorithm.
- 5. Write a program to apply various 2D transformations on a 2D object (use homogenous coordinates).
- 6. Write a program to apply various 3D transformations on a 3D object and then apply parallel and perspective projection on it.
- 7. Write a program to draw Hermite/Bezier curve.

60 Lectures

60 Lectures

60 Lectures

SAMPLE CALCULATION FOR SGPA & CGPA FOR UNDERGRADUATE 'B.Sc./B.A./B.Com/B.Voc. Honours' PROGRAMME

Distribution of Credits Semester wise for Undergraduate Honours Courses

Table B-1: UG (B.A./ B.Sc./B.Com. /B.Voc Hons. Programme)

	CC	AECC	GE-A	GE-B	SEC	DSE	Total credits
Semester I	12	02	06	06			20
Semester II	12	02	06	06			20
Semester III	18		06	06	02		26
Semester IV	18		06	06	02		26
Semester V	12					12	24
Semester VI	12					12	24
	84	04	24	24	04	24	140 + 24 = 164

Semester wise distribution of 164 Credits

CC=Core Course; AECC=Ability Enhancement Compulsory Course; GE=Generic Elective; SEC=Skill Enhancement Course; DSE=Discipline Specific Elective

Course	Credit	Grade Letter	Grade Point	Credit Point (Credit X Grade)	SGPA (Credit Point/Credit)	
Semester I						
C-1	06	А	8	48		
C-2	06	B+	7	42		
AECC-1	02	В	6	12		
GE-1A	06	В	6	36		
GE-1B	06	B+	7	42		
Total	26			180	6.92 (180 / 26)	
Semester II						
C-3	06	В	6	36		
C-4	06	С	5	30		
AECC-2	02	B+	7	14		
GE-2A	06	A+	9	54		
GE-2B	06	B+	7	42		
Total	26			176	6.76 (176 / 26)	
Semester III						
C-5	06	A+	9	54		
C-6	06	0	10	60		
C-7	06	А	8	48		
SEC-1	02	A	8	16		
GE-3A	06	0	10	60		
GE-3B	06	B+	7	42		
Total	32			280	8.75 (280 / 32)	
Semester IV						
C-8	06	В	6	36		
C-9	06	A+	9	54		
C-10	06	В	6	36		
SEC-2	02	A+	9	18		
GE-4A	06	А	8	48		
GE-4B	06	B+	7	42		
Total	32			234	7.31 (234 / 32)	
Semester V						
C-11	06	В	6	36		
C-12	06	B+	7	42		
DSE-1	06	0	10	60		
DSE-2	06	A	8	48		
Total	24			186	7.75 (186 / 24)	
Semester VI						
C-13	06	A+	9	54		
C-14	06	A	8	48		
DSE-3	06	B+	7	42		
DSE-4	06	A	8	48		
Total	24			192	8.0 (192 / 24)	
CGPA						
Grand Total	140+24=16	54		1248	7.61 (1248 / 164)	

Table B-2: Sample calculation for SGPA for B.Sc./B.A./B.Com/B.Voc. Honours Programme

Table B-3: Sample calculation for CGPA for B.Sc./B.A./B.Com/B.Voc. Honours Programme

Semester I	Semester II	Semester III	Semester IV	Semester V	Semester VI
Credit:26;	Credit:26;	Credit:32;	Credit:32;	Credit:24;	Credit:24;
SGPA:6.92	SGPA: 6.76	SGPA: 8.75	SGPA: 7.31	SGPA: 7.75	SGPA: 8.0

Thus CGPA= (26x6.92+26x6.76+32x8.75+32x7.31+24x7.75+24x8.0)/164**=7.61**

MARKS DISTRIBUTION FOR EXAMINATIONS AND FORMAT OF QUESTION PAPERS

Marks Distribution of Mid Semester Theory Examinations:

					Group-ATotal No. of Q(Very shortGroup-Bto Set			
Topic	Code	Full Marks	Pass Marks	Time	answer type Compulsory Questions) No. of Questions x Marks = F.M.	(Descriptive Questions with Choices) No. of Questions x Marks = F.M.	Group A	Group B
Mid	T15	15		1 Hr	5 x1 =5	2 (out of 3) x5 =10	5	3
Sem*	T25	25		1 Hr	5 x1 =5	4 (out of 6) x5 =20	5	6

Table No. C1: Marks distribution of Theory Examinations of Mid Semester

Marks Distribution of End Semester Theory Examinations:

					Group-A [#]	Group-B (Descriptive		No. of ns to Set
Торіс	Code	Full Marks	Marks including Mid Sem	Time	(Very short answer type Compulsory Questions) No. of Questions x Marks = F.M.	Questions with Choices) No. of Questions x Marks = F.M.	Group A [#]	Group B
	T60	60	30	3 Hrs	Q.No.1 (10x1) + 1x5 =15	3 (out of 5) x15 =45	2	5
End	T75	75	40	3 Hrs	Q.No.1 (10x1) + 1x5 =15	4 (out of 6) x15 =60	2	6
Sem	T100	100	40	3 Hrs	Q.No.1 (10x1) + 2x5 = 20	4 (out of 6) x20 =80	3	6
	T50 +T50	50X2=100	20	3 Hrs	2 x5 =10	2 (out of 3) x20 =40	2	3

Table No. C2: Marks distribution of Theory Examinations of End Semester

Question No.1 in Group-A carries 10 very short answer type 1 Mark Questions.

Marks Distribution of Mid/End Semester Practical Examinations:

Table No. C3: Marks distribution of Practical Examinations of End Semester

T'	Code	Full Marks	Pass	т:	Distribution of Marks			
Торіс			Marks	Time	Experiment	Record	Viva	Total No. of Questions to Set
	P25	25	10	3 Hrs	15	5	5	
End	P50	50	20	3 Hrs	30	10	10	Pr. with components of both papers
Sem	P75	75	30	3 Hrs	45	15	15	Pr. with components of all three papers
	P100	100	40	3 Hrs	60	20	20	Pr. with components of all four papers

Abbreviations : T = Theory Examination, P = Practical Examination.

Mid Sem* : There will be 15 Marks Theory Examination in Practical Subjects and 25 Marks Theory Examination in Non-Practical Subjects/ Papers. 25 Marks Theory Examination may include 10 Marks questions from Assignment/ Project/ Tutorial where ever applicable.

Note : There may be subdivisions in each question asked in Theory Examinations.

Session 2019-22 Onwards

FORMAT OF QUESTION PAPER FOR MID SEM EXAMINATION

OF

SUBJECTS WITH PRACTICAL

Subject/ Code Time=1H: Seneral Instructions: Impart Instructions: (wide Section 4 and Subjective descriptive questions given in Group B. (Wide Section 4 and Section 4 and Section 4 and Section 4 and Section: (Wide Section 4 and Section	/id S	Ranchi University, Ranchi em <u>No.</u>	Exam <u>Yea</u>
P.M. =15 Time=1H: Seneral Instructions: Imped तिर्देश : i. Group A carries very short answer type compulsory questions. (खंड 'A' में अत्यंत लघु उत्तरीय अनिवार्य प्रश्न हैं।) ii. Answer 2 out of 3 subjective/ descriptive questions given in Group B. (खंड 'B' के तीन में से किन्ही दो विषयगिष्ठ / वर्णनात्मक प्रश्नों के उत्तर दें।) iii. Answer in your own words as far as practicable. (खंब 'B' के तीन में से किन्ही दो विषयगिष्ठ / वर्णनात्मक प्रश्नों के उत्तर दें।) iii. Answer all sub parts of a question at one place. (एक प्रश्न के सभी भागों के उत्तर एक साथ लिखें।) v. Numbers in right indicate full marks of the question. (पूर्णार्क दायी ओर लिखे गये हैं।) 1. Group A 2. [5x1=5] 3. [5x1=5] 6. [5] 7. [5] 8. [5]			
 Immed निर्देश : i. Group A carries very short answer type compulsory questions. (खंड 'A' में अत्यंत लघु उत्तरीय अनिवार्य प्रश्न हैं।) ii. Answer 2 out of 3 subjective/ descriptive questions given in Group B. (खंड 'B' के तीन में से किन्ही दो विषयनिष्ठ / वर्णनात्मक प्रश्नों के उत्तर दें।) iii. Answer in your own words as far as practicable. (यथासंगव अपने शब्दों में उत्तर दें।) iv. Answer all sub parts of a question at one place. (एक प्रश्न के सभी भागों के उत्तर एक साथ लिखें।) v. Numbers in right indicate full marks of the question. (पूर्णांक दायीं ओर लिखे गये हैं।) <i>Group A</i> 1	F.M. =	-	Time=1Hr
(खंड 'A' में अत्यंत लघु उत्तरीय अनिवार्य प्रश्न हैं।) ii. Answer 2 out of 3 subjective/ descriptive questions given in Group B. (खंड 'B' के तीन में से किन्हीं दो विषयनिष्ट / वर्णनात्मक प्रश्नों के उत्तर दें।) iii. Answer 2 out of 3 subjective/ descriptive questions given in Group B. (खंड 'B' के तीन में से किन्हीं दो विषयनिष्ट / वर्णनात्मक प्रश्नों के उत्तर दें।) iii. Answer 1 our own words as far as practicable. (खंस 'B' के तीन में से किन्हीं दो विषयनिष्ट / वर्णनात्मक प्रश्नों के उत्तर दें।) iii. Answer all sub parts of a question at one place. (एक प्रश्न के सभी भागों के उत्तर एक साथ लिखें।) v. Numbers in right indicate full marks of the question. (पूर्णांक दायीं ओर लिखे गये हैं।) I			
1.	ii. iii. iv.	(खंड 'A' में अत्यंत लघु उत्तरीय अनिवार्य प्रश्न हैं।) Answer 2 out of 3 subjective/ descriptive questions given in Group (खंड 'B' के तीन में से किन्हीं दो विषयनिष्ट / वर्णनात्मक प्रश्नों के उत्तर दें।) Answer in your own words as far as practicable. (यथासंभव अपने शब्दों में उत्तर दें।) Answer all sub parts of a question at one place. (एक प्रश्न के सभी भागों के उत्तर एक साथ लिखें।) Numbers in right indicate full marks of the question.	B.
2 3 4 5 5 6 7 8 [5] 8 [5]		<u>Group A</u>	
3 4 5 6 7 8 [5] 8 [5]			[5x1=5]
4 5 6 7 8 [5] 8 [5]			
5. Group B [5] 6. 7. 8. [5] 8.			
Group B [5] 6. [5] 7. [5] 8. [5]			
7. [5] 8. [5] [5]	5.		
8			[5]
Joto: There may be subdivisions in each question asked in Theory Evamination	8.		[5]
the. There may be subdivisions in each question asked in Theory Examination.		Phone was be ask divisions in each succeive called in Theory Francisco	tion

FORMAT OF QUESTION PAPER FOR MID SEM EXAMINATION

OF

SUBJECTS WITHOUT PRACTICAL

Ranchi University, Ranchi	
Mid Sem <u>No.</u>	Exam <u>Year</u>
Subject/ Code	
F.M. =25	Time=1Hr.
General Instructions: समान्य निर्देश :	
i. Group A carries very short answer type compulsory questions.	
(खंड 'A' में अत्यंत लघु उत्तरीय अनिवार्य प्रश्न हैं।) ii. Answer 4 out of 6 subjective/ descriptive questions given in Grou	р В .
(खंड 'B' के छः में से किन्हीं चार विषयनिष्ठ / वर्णनात्मक प्रश्नों के उत्तर दें।)	F
iii. Answer in your own words as far as practicable. (यथासंभव अपने शब्दों में उत्तर दें।)	
iv. Answer all sub parts of a question at one place.	
(एक प्रश्न के सभी भागों के उत्तर एक साथ लिखें।) v. Numbers in right indicate full marks of the question. (पूर्णांक दायीं ओर लिखे गये हैं।)	
Group A	
1	[5x1=5]
2 3	
4	
5	
<u>Group B</u>	
6 7	[5]
8	[5] [5]
9	[5]
10	[5]
11	[5]
Note: There may be subdivisions in each question asked in Theory Examination	ation.

FORMAT OF QUESTION PAPER FOR END SEM EXAMINATION

OF

SUBJECTS WITH PRACTICAL

Ranchi University, Ranchi	
End Sem <u>No.</u>	Exam <u>Year</u>
Subject/ Code	
F.M. =60 P.M. =30 (Including Mid Sem)	Time=3Hrs.
General Instructions: i. Group A carries very short answer type compulsory questions. ii. Answer 3 out of 5 subjective/ descriptive questions given in Group (खंड 'B' के पाँच में से किन्हीं तीन विषयनिष्ठ / वर्णनात्मक प्रश्नों के उत्तर दें।) iii. Answer in your own words as far as practicable. (यथासंभव अपने शब्दों में उत्तर दें।) iv. Answer all sub parts of a question at one place. (एक प्रश्न के सभी भागों के उत्तर एक साथ लिखें।) v. Numbers in right indicate full marks of the question.	В.
(पूर्णांक दायीं ओर लिखे गये हैं।)	
<u>Group A</u>	
1.	[10x1=10]
i	
ii	
iii	
iv	
V	
vi vii	
viii	
ix	
X	
2	[5]
<u>Group B</u>	
	[15]
3	[15]
4	[15]
5	[15]
6	[15]
7	[15]

Note: There may be subdivisions in each question asked in Theory Examination.

FORMAT OF QUESTION PAPER FOR END SEM EXAMINATION

OF

SUBJECTS WITHOUT PRACTICAL

	Ranchi University, Ranchi	
End Se		Exam <u>Year</u>
	Subject/ Code	
<u>F.M.</u> =	C C	Time=3Hrs.
Conoro	l Instructions:	
	Group A carries very short answer type compulsory question	s
	Answer 4 out of 6 subjective/ descriptive questions given in C (खंड 'B' के छः में से किन्हीं चार विषयनिष्ठ / वर्णनात्मक प्रश्नों के उत्तर दें।)	
iii.	Answer in your own words as far as practicable. (यथासंभव अपने शब्दों में उत्तर दें।)	
iv.	Answer all sub parts of a question at one place.	
37	(एक प्रश्न के सभी भागों के उत्तर एक साथ लिखें।) Numbers in right indicate full marks of the question.	
	(पूर्णांक दायीं ओर लिखे गये हैं।)	
	<u>Group A</u>	
1.	<u>Oroup A</u>	[10x1=10]
1.		
	1 ;;	
	11 111	
	iniv	
	V	
	vi	
	vii	
	viii	
	ix	
	X	
2.		[5]
	Group B	
2	······	[15]
		[15]
4.		[15]
5.		[15]
6.		[15]
7.		[15]
8.		[15]
Note: T	here may be subdivisions in each question asked in Theory Ex	amination.

FORMAT OF QUESTION PAPER FOR END SEM EXAMINATION

OF

GE, SEC, GENERAL & AECC HINDI/ ENGLISH COMMUNICATION

	Ranchi University, Ranchi	
End Se	em <u>No.</u>	Exam <u>Year</u>
	Subject/ Code	
F.M. =	-	Time=3Hrs.
Jenera	I Instructions:	
i. ii.	Group A carries very short answer type compulsory questions. Answer 4 out of 6 subjective/ descriptive questions given in Group B. (खंड 'B' के छ: में से किन्हीं चार विषयनिष्ठ / वर्णनात्मक प्रश्नों के उत्तर दें।) Answer in your own words as far as practicable.	
	(यथासंभव अपने शब्दों में उत्तर दें।)	
iv.	Answer all sub parts of a question at one place. (एक प्रश्न के सभी भागों के उत्तर एक साथ लिखें।)	
v.	Numbers in right indicate full marks of the question.	
	(पूर्णांक दायीं ओर लिखे गये हैं।)	
	<u>Group A</u>	
1.		[10x1=10]
	i	
	ii	
	111	
	iv	
	v vi	
	vii	
	viii	
	ix	
	X	
2.		[5]
3.		[5]
	<u>Group B</u>	
4.		[20]
5.		[20]
		[20]
7.		[20]
8.		[20]
9.		[20]

Note: There may be subdivisions in each question asked in Theory Examination.